CRÉDIT AGRICOLE CREDITOR INSURANCE

CACI Reinsurance Designated Activity Company (DAC)

SOLVENCY AND FINANCIAL CONDITION REPORT

2018 -



Contents

SUMMA	RY	4
A. BUS	NESS AND PERFORMANCE	6
A.1	Business	6
A.1.1	Introduction	
A.2	Underwriting Performance	
A.3	Investment Performance	
A.4	Other	
B. SYS	TEM OF GOVERNANCE	. 11
B.1	General information on the system of governance	11
B.1.1	Role, responsibilities and duties of participants governance	. 11
B.1.2	Material changes in the system of governance	. 16
B.1.3	Information on the remuneration policy	
B.1.4 B.2	Main characteristics of material transactions with shareholders	
B.2.1	Overview and requirements	
B.2.1 B.2.2	Regulatory fitness and probity requirements	
B.2.3	Fitness and probity assessment and documentation process	. 20
B.3	Risk management system	
B.3.1	Risk management system	
B.3.2	Own Risk and Solvency Assessment (ORSA)	
В.4 В.5	Internal control system Internal audit function	
в. э В.5.1	General principles	
B.5.1 B.5.2	Role of the Internal Audit function	
B.6	Actuarial function	
B.6.1	Role and principles	. 25
B.6.2	Key deliverables	
B.7	Outsourcing	
B.7.1	General Principles	
B.7.2 B.7.3	Intra-group outsourcing arrangements Critical or important activities	
	PROFILE.	
C.1 C.2	Introduction Underwriting Risk	
C.2.1	Principal risk management and mitigation techniques	
C.2.1 C.2.2	Principal types of concentration	
C.2.3	Sensitivity factors	. 30
C.3	Market Risk	
C.3.1	Risk exposure	
C.3.2	Principal risk management and mitigation techniques	
C.3.3	Concentration	
C.3.4 C.4	Sensitivity Counterparty default risk	
C.4.1	Risk exposure	
C.4.2	Principal risk management and mitigation techniques	
C.4.3	Principal concentrations	
C.5	Liquidity risk	
C.5.1	Risk exposure	
C.5.2 C.6	Principal risk management and mitigation techniques	
с.6.1	Operational risk Risk exposure	
C.6.2	Principal risk management and mitigation techniques	
C.6.3	Sensitivity	
C.7	Other significant risk	
C.7.1	Risk exposure	. 35

C.7.2	Principal risk management and mitigation techniques	35
D. VALU	ATION FOR SOLVENCY PURPOSES	36
D.1	Assets	37
D.1.1	Intangible assets and deferred expenses	38
D.1.2	Tangible fixed assets	38
D.1.3	Financial Investments	
D.1.4	Technical provisions ceded	
D.1.5	Other receivables	
D.1.6	Deferred tax assets	
D.1.7	Cash and cash equivalents	
D.2	Technical provisions	
D.2.1	Summary of technical provisions	
D.2.2	Valuation principles	
D.2.3	Segmentation	
D.2.4	Initial recognition	
D.2.5	General valuation principles	
D.2.6	Valuation - Discounting	
D.2.7	Risk Margin	
D.2.8	Valuation of ceded liabilities	
D.3	Other liabilities	
D.3.1	Other liabilities	
E. MAN	AGEMENT OF OWN FUNDS	44
E.1	Own funds	44
E.1.1	Capital management policy	44
E.1.2	Available own funds	45
E.1.3	Eligible own funds	
E.2	Solvency capital requirement and Minimum capital requirement	
E.2.1	Solvency capital requirement	
E.2.2	Minimum capital requirement	
E.3	Use of the equity risk sub-module in the SCR calculation	
E.4	Difference between the standard formula and internal model	
E.5	Non-compliance with the MCR SCR	48
F. QUAN	ITITATIVE REPORTING TEMPLATES – QRTS	49

SUMMARY

This is the solvency and financial condition report (SFCR) of CACI Reinsurance DAC (CACI / the Company) as described in the Commission Delegated Regulation (EU) 2015/35. It is presented in conjunction with the quantitative reporting templates append to this report. The aim of this report is to provide explanations on the activity and performance, adequacy of its system of governance, the differences in valuation between Irish accounting and Solvency II, and to evaluate the solvency needs of the Company.

This report was presented to the audit committee on 10 April 2019 and approved by the Board of Directors of CACI on 11 April 2019.

Business and Performance

The Company underwrites protection life and non-life insurance business and reported premium income of \in 24,475k in 2018 an increase of 31% compared to 2017.In December 2018 the Company entered into a quota share agreement with CACI Non-Life which resulted in an increase in premium. Investment income decreased in 2018 in line with the lower portfolio held during the year. Further information is contained in sections A2 and A3.

Systems of governance

The Company is equipped with a system of governance that provides for sound and prudent management. The board of directors define the guidelines of the Company's activities and ensures their consistent implementation. The board is also responsible for the legal, regulatory and administrative rules adopted pursuant to the implementation of Solvency II. This system of governance contributes to the realisation of the strategic objectives of the Company and guarantees and effective control of its risks considering their nature, scale and complexity.

Risk profile

The main risks for the Company are the health and non-life underwriting risk followed by the market risk. The risk profile describes the risks whether covered by the standard formula or not that are identified, measured and controlled using quantitative data, mitigation techniques and sensitivity analysis.

Prudential balance sheet valuation

The reporting date for the Company's solvency balance sheet is 31 December.

The solvency balance sheet is based on an economic valuation of assets and liabilities:

a. Assets are measured at the amount for which they could be exchanged between knowledgeable willing parties in an arm's length transaction;

b. Liabilities are measured at the amount for which they could be transferred or settled between knowledgeable willing parties in an arm's length transaction.

In most cases the Irish accounting standards provide a valuation at fair value in accordance with the Solvency II principles. The main exceptions are technical provisions (gross and ceded) which have a different valuation basis using best estimate principles and the elimination of intangible assets.

Capital management

The Company has adapted a capital management policy that describes the procedures to manage, monitor and classify own funds as well as financing process. At 31 December 2018, the Company's eligible own funds amounted to \in 13,069k (2017: \in 16,129k) and a solvency capital requirement of \in 11,959k (2017: \in 3,137k). No transitional measures have been applied by the Company to calculate its solvency capital requirement. The increase in solvency capital is due to the increase in liabilities as a result of quota share agreement.

At 31 December 2018 the SCR ratio of the company is 109% and MCR ratio is 250%.

A. BUSINESS AND PERFORMANCE

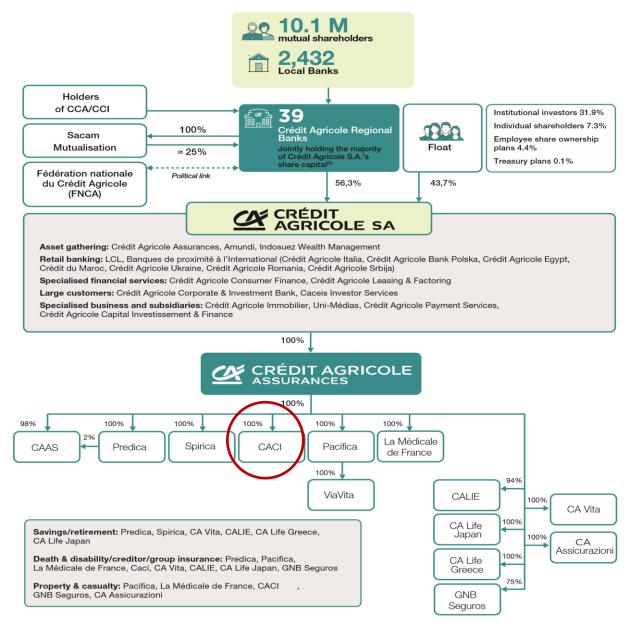
A.1 Business

A.1.1 Introduction

CACI Reinsurance DAC (CACI / the Company) is a designated activity company incorporated in Ireland, with a registered office at Beaux Lane House, Mercer Street Lower, Dublin 2.

The principal activity of the Company is to reinsure protection life and non-life insurance business in several European countries including France, Italy, Germany, Poland, Spain and Portugal, The Company operates on a freedom of services basis for consumer finance business and freedom of establishment basis for retail banking business.

The Company is a member of the Credit Agricole Assurances group as illustrated below:



CACI: CACI Life, CACI Non-Life and CACI Reinsurance

The Company is regulated by the Central Bank of Ireland, which has its offices at New Wapping Street, North Wall Quay, Dublin 1, Ireland.

The Company is audited by PricewaterhouseCoopers, which has its offices at One Spencer Dock, North Wall Quay, Dublin 1, Ireland.

A.2 Underwriting Performance

As mentioned previously, the Company reinsures protection life and non-life insurance business which are categorised as follows in accordance with Solvency II standards:

- Life (excl. health and indexed and unit-linked)
- Health (similar to life)
- Non-Life (excluding health)

In 2018 the Company entered into a quota share reinsurance treaty with CACI Non-Life DAC (CNL). The Company agreed to reinsure a tranche of CNL's French branch protection insurance business. This is the main factor impacting on the Company's performance during the year with premiums written increasing by 31% to €24,475k in 2018 and claims incurred increasing by 45%.

Performance by line of business

The table below summarises the underwriting performance in 2018 and 2017 by line of business:

	12/31/2018				
_(€ '000)	Non-Life	Life	Health	Total	
Premium written	655	9,406	14,414	24,475	
Premium earned	465	10,406	15,039	25,910	
Claims earned	(25)	(4,958)	(4,479)	(9,462)	
Change in other technical provisions	-	(1)	293	292	
Expenses earned	(380)	(5,384)	(10,337)	(16,101)	
Reinsurance ceded	(9)	-	(51)	(60)	

		7		
_(€ '000)	Non-Life	Life	Health	Total
Premium written	399	9,707	8,626	18,732
Premium earned	419	11,568	8,025	20,012
Claims earned	(357)	(4,353)	(1,836)	(6,546)
Change in other technical provisions	-	(2)	341	339
Expenses earned	(1)	(6,979)	(5,717)	(12,697)
Reinsurance ceded	(11)	-	(50)	(61)

Note: The above figures are gross of reinsurance with the exception of reinsurance ceded.

Performance by main countries

The table below summaries the underwriting performance of the Company in 2018 and 2017 by its main countries. It does not include investment income, which is discussed in section A-3 Investment performance.

		Year 2018				
_(€ '000)	France		Germany	Portugal	Others	Total
Premium written	18,852	608	1,076	2,989	950	24,475
Premium earned	18,691	3,928	1,313	1,313	665	25,910
Claims incurred	(7,111)	(1,268)	(279)	(221)	(583)	(9,462)
Change in other technical provisions	-	292	-	-	-	292
Expenses incurred	(11,920)	(2,223)	(862)	(1,021)	(75)	(16,101)
Reinsurance ceded	-	(2)	-	(58)	-	(60)

	Year 2017					
(€ '000)	France	Italy	Germany	Portugal	Others	Total
Premium written	13,063	1,567	1,293	1,854	955	18,732
Premium earned	13,063	3,581	1,363	937	1,067	20,011
Claims incurred	(4,911)	(1,532)	(326)	(60)	287	(6,543)
Change in other technical provisions	-	339	-	-	_	339
Expenses incurred	(8,154)	(2,029)	(884)	(770)	(860)	(12,697)
Reinsurance ceded	-	5	-	(67)	1	(61)

Note: The above figures are gross of reinsurance with the exception of reinsurance ceded

The Company's largest country by premium income remains **France** accounting for 77% of total business in 2018 (2017: 70%). The quota share reinsurance treaty with CNL increased written premium by \in 6,199k.

Italian business has decreased to \in 608k (2% of total business) as the main contracts are closed to new business.

Premiums from the German market remain active and represent 4% of total business for 2018.

Business from **Portugal** increased in 2018 and account for 12% of total business.

Claims incurred of \in 9,462k include claims paid and variation in claims reserving (claims outstanding and incurred but not reported). The quota share reinsurance treaty with CNL is the main driver of the higher claims incurred in 2018 compared to the prior year.

Expenses incurred of \in 16,101k include the acquisition cost of premiums sold by distributors, the variation in the deferred acquisition costs for longer duration insurance covers (in conjunction with

unearned premiums) and the allocation of operating expenses. The increase in incurred expenses compared to 2017 is due to higher commission payable due to the introduction of the quota share reinsurance treaty with CNL.

The Company uses **reinsurance** to protect against adverse claims experience and reviews its policies on a regular basis.

Overall the Company produced a reasonable underwriting result driven in particular by the premium performance in light of the number of contracts in run-off status.

A.3 Investment Performance

In 2018, even if economic growth stayed substantially positive in the main regions, important discrepancies have appeared. Supported by the budget stimulus of Trump administration, the US economy has shown strong performance. It hasn't been the case for the Eurozone, where growth has been disappointing due to internal and external reasons. Finally, the situation has worsened gradually in emerging markets, due to the Chinese slowdown and international commercial tensions.

In this background, interest rate markets have experienced low rates on long sovereign bonds, the US 10 year treasury ended the year at 2.6% after a peak at 3.26% early November. The 10 year German bund finished the year under 0.2%. In addition, the market deeply revised the interest rate anticipations by the FED and the ECB.

Regarding equity markets, 2018 showed a strong negative performance.US markets have decreased by 6.3%, the Eurozone by 14.7%, Europe by 13.1% and emerging markets by 12.3% while Japan decreased by 16.8%.

The investment performance of the Company for 2018 and 2017 as reported in its Irish GAAP financial statements is shown below:

(€ '000)	12/31/2018	12/31/2017
Fixed rate securities	429	462
Other financial investments	-	-
Cash and deposits	(13)	(8)
Gains and losses recognised through Income Statement	(25)	-
Total financial income	391	454
Investment expenses	(71)	(35)
Financial income net of expenses	320	419

The investment performance realised in 2018 was mainly driven by the performance of fixed rate securities (government and corporate bonds) that account for 91% of the portfolio and by funds (monetary) the remaining 9%. Excluding unrealised losses, overall financial income was consistent with prior year as the Company's portfolio decreases in line with business contracts closed to new business and in run-off status. The quota share agreement with CNL incurred in December 2018 and so had no impact on funds available for investment during the year. Income from fixed rate securities was similar to 2017 with bond yields remain low and negative yields continuing on monetary funds.

At 1st January 2018 the Company adopted IFRS 9 for the measurement and reporting of financial assets in its Irish GAAP Financial Statements. One consequence of this is that unrealised gains and losses on certain financial assets that were previously reported through equity are now reported in the Income Statement. In 2018 unrealised losses of $\leq 0.025m$ (2017: nil) were reported in the Income Statement in the Company's Irish GAAP financial statements.

Investment expenses incurred relate to investment management fees, custodian fees and transaction charges.

Gains and losses recognised directly in equity

Gains and losses recognised directly in equity, such as they appear in the Irish GAAP financial statements for 2018 amount to \in -345k which represent the net unrealised losses (change in fair value) on financial investments.

A.4 Other

Other charges and income as reported in the Company's local financial statements comprise of corporation and deferred taxation.

B. SYSTEM OF GOVERNANCE

B.1 General information on the system of governance

The general organization of the Company is articulated around:

- Board of Directors and General management;
- Hierarchical operation (department function) and
- Transverse operation carried out by committees

Moreover, some functions are outsourced to CAA Group such as those that are provided by the investment management, management of corporate communication, and internal audit.

B.1.1 Role, responsibilities and duties of participants governance

B.1.1.1 Board of Directors

The **Board of Directors of CACI** has responsibility for compliance with the legal, regulatory and administrative requirements pursuant to the Solvency II directive and all other relevant laws and regulations. The Board meets at least four times per year and is comprised of six members as at 31 December 2018.

The Board is responsible for the effectiveness of the system of risk governance, setting the risk appetite and risk tolerance limits and approving the principal risk management policies for CACI. The Board must comply with the Corporate Governance Requirements for (Re) Insurance Undertakings, 2015 of the Central Bank of Ireland which has been in force since 2011 and is a detailed framework stipulating requirements as to good and appropriate systems of governance, control and risk management.

To this end, it determines appropriate actions which are in line with Crédit Agricole Assurances group (CAA group) strategy and approves its general organisation, its system of risk governance and management, and its internal control framework, whilst relying on certain Group functions and expertise for some disciplines. It ensures that these are appropriate for the nature, scale and complexity of operations and reviews them at regular intervals to guarantee sound and prudent management of the business. It is thus involved in understanding the principal risks incurred by CACI and in setting limits, and is kept informed on a regular basis as to whether these are observed. It ensures that the system of risk governance introduced at Group and CACI level provides integrated, consistent and effective management.

The Board interacts with senior management - the Dublin Management Committee (DMC) overseeing its stewardship, and the heads of the key functions, who, keep it informed of business trends and of the results of internal control within the Group.

B.1.1.2 Committees under the responsibility of the Board of Directors

Audit Committee

It has three directors as its members, two independent non-executive directors and one non-executive director from within the CAA Group. The Company Secretary of CACI attends all meetings and serves in the official capacity of Committee Secretary.

Committee meetings may also be attended by the Statutory Auditors and any person responsible for or authorised to report on matters related to risk controls, audit work, finance and accounting, duly invited at the discretion of the Chairman.

The Committee meets at least three times a year when convened by its Chairman. The Committee reports on its work at the subsequent meeting of the Board of Directors and informs the Board as swiftly as possible of any difficulties it encounters.

Its mission is to provide a link between the Board and the external auditors; it is independent of the Group's management and can make recommendations in respect of the appointment of external auditors and for reviewing the scope of the audit.

It helps the Board in its general oversight of the Company's accounting and financial reporting practices, internal controls and audit functions, and is directly responsible for making proposals for the appointment, compensation and oversight of the work of the Company's independent auditors.

Risk Committee

As part of its mission, the Risk Committee is authorised by the Board to oversee and advise on the Company's risk management systems and controls ensuring that risk appetite is appropriate and adhered to and that key risks are identified and managed. That includes the appropriate management of the Company's investment portfolio.

The Committee has three members appointed by the Board comprising an executive director and two non-executive directors of the Company. The Company Secretary of CACI attends all meetings and serves in the official capacity of Committee Secretary.

The Chief Risk Officer of the Company attends most meetings for part of the agenda and any other members of senior management or staff may be requested to attend and report to it accordingly.

The Committee has a minimum of two meetings per year per its Terms of Reference and typically meets at least four times a year.

Ad Hoc Committees

The Board may decide to set up committees responsible for considering specific matters falling within its jurisdiction. Such committees operate under its responsibility.

B.1.1.3 General Management

The Managing Director of CACI is supported by the Head of Governance & Regulatory Affairs, Head of International Development & Data Management, Head of Actuarial and Underwriting, Head of Operations, HR Business Partner and the Financial Controller.

The general management (DMC) of CACI puts in place the operational arrangements for implementation of the strategy decided upon by CACI's Board of Directors and reports to the latter on its actions. It, in collaboration with the executive committee (CODIR) of the CAAPE business unit (Accident & Health and PPI businesses within the Credit Agricole Group) proposes priorities to the Board and oversees the formulation policies that the Board approves. It procures the establishment of effective decision-making procedures, an organisational structure clearly stating reporting lines, assigns internal control roles and responsibilities and endeavours to allocate adequate resources.

It seeks to ensure that key information about entities and the Group is reported regularly and correctly documented, the main system failings are identified and remedial measures implemented.

It interacts appropriately with the committees implemented within CACI, the key function managers and the Risk and Permanent Control Department to ensure risk management and control of internal systems, and that the risk management strategies and limits are compatible with the financial position (level of own funds, earnings) and strategies set for the Group.

It holds a monthly management meeting (MMM) with other managers, key function holders and Branch Managers for Italy and France.

The executive committee (CODIR) of the CAAPE business unit (Accident & Health and PPI businesses within the Credit Agricole Group) with representation from DMC has responsibility for the validation of proposed strategic directions and to undertake studies or reviews on the transversal issues of general management and the direction of companies within the CACI Group.

Certain functions are located centrally within the CAA Group, such as those performed by the Investment division and the Internal Audit division.

B.1.1.4 Key functions

Four key functions form part of the systems of governance, namely:

- risk management,
- actuarial function,
- compliance function,
- internal audit function

These key functions inform and guide the Company in the requirements of the system of governance.

They have the authority and the independence required to perform their duties and missions.

CACI - Risk Management Function

Function's roles and responsibilities

The Risk Management function is organised in accordance with the internal standards and organisational principles of the Crédit Agricole Group. Banking standards are adapted and supplemented to incorporate the risks inherent in the insurance business line and the requirements of the Solvency II directive. The Risk Management function aims to meet the Company's and CAA Group's following goals:

- Possessing a risk management framework and risk management strategy,
- Implementing a risk management system (detection, measurement, control, management and reporting),
- Meeting the steering and communication needs,
- Meeting requests for analysis of the risks originating from the various parties involved.

Organisation of the function and relationship with other divisions and insurance entities

The Risk Management function is built around:

- Chief Risk Officer Pursuant to the Corporate Governance Requirements of the Central Bank of Ireland, CACI and the Group organisation and governance structure, the position of Chief Risk Officer exists, which reports to the Chairman of the Risk Committee and CEO on all matters concerning the risk appetite and strategy. Such a position is a Pre-Approved Control Function of the Central Bank of Ireland under its Fit & Proper regime.
- Risk & Permanent Control Team this team under the supervision of the Chief Risk Officer monitors the risk and control environment and receives reporting from CACI's key functions and management.

It is supported by:

- Contributions made by other key functions, especially the actuarial function on technical risks and the Group's and entities' internal control frameworks,
- Group risk management systems deployed in the entities.

CACI - Actuarial Function

Function's roles and responsibilities

The Guidelines issued by the Central Bank of Ireland in 2013 required the Actuarial Function to be in place from 1 January 2014. The role of Actuarial Function has been outsourced to Milliman.

The mission of the Actuarial Function is to:

- Ensure the reliability and adequacy of technical provisions in terms of risk. The Actuarial Function is expected to inform the Board of this adequacy;
- Express an opinion of the overall underwriting policy
- Express an opinion on the adequacy of reinsurance arrangements
- Contribute to the effective implementation of the risk-management system in particular with respect to the risk modelling underlying the calculation of the capital requirements.

Organisation of the function and relationship with other divisions and insurance entities

The Group Actuarial function builds on the principles of subsidiarity. Each subsidiary has the requisite resources to manage the risks arising in its business activities and puts in place a solo actuarial function compliant with the Solvency II requirements and the principles of proportionality (controls and analyses by the Group Actuarial function are concentrated in the material activities/portfolios/risks at Group level). Group Actuarial Function also issues standards and guidelines, to be implemented by each entity's Actuarial Function.

Separately from the operational functions in keeping with the segregation of duties principle, each entity's actuarial function is primarily tasked with:

- coordinating the calculation of prudential technical provisions;
- guaranteeing the appropriateness of methodologies, underlying models and assumptions used to calculate the prudential technical provisions;

- assessing the sufficiency and quality of the data used to calculate prudential technical provisions;
- issuing an opinion on the overall underwriting policy and on the suitability of the reinsurance arrangements put in place.

CACI - Compliance Function

Function's roles and responsibilities

The Compliance Function, overseen by a function manager, the Compliance Officer as designated by CACI's Managing Director, aims to protect the Company against the risk of non-compliance with the law, regulations and internal standards of the Crédit Agricole S.A. Group. Its organisational principles are predicated on:

- The requirements the Solvency II framework,
- The organisational principles of the Crédit Agricole S.A. Group's Compliance business line as laid down in Procedural Memo NOP 2010-06 (implementation of Compliance within the Group) and the Group's Compliance procedures,
- Corporate Governance Requirements of the Central Bank.

The role of the Compliance Function is to:

- Implement a consistent and clear framework of operation for CACI, within the Crédit Agricole S.A. Group,
- Obtain a consolidated overview of the risks of non-compliance and demonstrate that they are under control,
- Ensure that new products, partnerships and distribution channels are properly validated prior to launch in terms of oversight and governance,
- Facilitate sharing of the best practices applicable more specifically to the Insurance business for the prevention of risks of non-compliance,
- Monitor the risks specific to the Group,
- Arrange compliance training for staff as required by the Group and regulation,
- Handle communications related to its duties,
- Represent the Group vis-à-vis the regulator and the supervisory authority while drawing support from consistent non-compliance risk governance across the Insurance business,
- Ensure submissions and filings are made to the Central Bank of Ireland concerning Fit & Proper requirements, Anti money laundering (AML) and other compliance matters,
- Implement policies, procedures and frameworks relevant to financial security-AML, fraud, and the United States office of foreign assets control (OFAC) sanctions

Organisation of the function and relationship with other divisions and insurance entities

The Compliance Officer reports hierarchically to the Company Secretary and functionally to the Chief Risk Officer. He also reports functionally to CAA's Head of Compliance.

CACI Group - Internal Audit function

Function's roles and responsibilities

The Internal Audit function is under the responsibility of the Head of Internal Audit and acts as a thirdlevel control across the entire Group and aims to ensure the correct measure and control risks; the adequacy and effectiveness of the control devices, compliance of operations with respect for procedures, the correct implementation of corrective actions, and to assess the quality and effectiveness of the operation. They provide a professional and independent opinion on the functioning and the internal control of the Group and its entities. These duties help to provide CACI's Managing Director, the Boards of Directors, the Audit Committee with a professional and independent opinion on the Group's operations and internal control.

The Head of Internal Audit is authorised by the Central Bank of Ireland as a Pre-Approved Control Function under its Fit & Proper Regime.

Organisation of the function and relationship with other divisions and insurance entities

The Internal Audit function (DAA) is discharged at the level of the Crédit Agricole Assurances Group by the CAA Group's Head of Audit. DAA's organisational framework, principles and arrangements are laid down in the internal audit policy approved by the Board of Directors of the CAA Group and of its subsidiaries. Furthermore, to guarantee his/her independence, the CAA Group's Head of Audit has dual reporting lines to both Crédit Agricole's Audit-Inspection business line and to CAA Group's Chief Executive Officer. The CEO makes sure that the requisite resources are provided so that it can perform its duties.

B.1.2 Material changes in the system of governance

During the 2018 financial year, there were no material changes in terms of committee procedures.

B.1.3 Information on the remuneration policy

The Company follows the remuneration policy aligned with that of the Credit Agricole Group.

Responsible remuneration policies are adopted to prevent any excessive risk taking by its officers and employees in respect of all stakeholders: employees, customers and shareholders.

B.1.3.1 Overview and main components of the remuneration policy

Board of Directors

Directors' fees

The aggregate allocation of directors' fees is disclosed in the audited financial statements and is approved every year at the shareholder Annual General Meeting.

Non-executive members of the Board of directors receive a fixed fee which is set at a level on a par with the rest of the local market and reflects the qualifications and contribution required in view of the complexity of the business, the extent of the responsibilities and the number of board meetings.

Total emoluments of directors are stated in the notes to the financial statements to include interest in shares in CA Group, where relevant, and approved at the shareholder's Annual General Meeting.

General principles

CACI's Remuneration Policy is prepared in line with the Crédit Agricole S.A. Group's ethos. This policy is reviewed and approved every year by CACI's Board of Directors.

The Remuneration Policy is also prepared in line with Corporate Governance Requirements of the Central Bank.

Objectives

Taking into account the specific characteristics of its business lines, its legal entities and country specific legislation, the Group aims to develop a remuneration system providing employees with rewards in keeping with those customary in their reference markets to attract and retain the talent that the Group needs. Remuneration is linked to individual performance and also to the collective performance of the business lines. Lastly, the remuneration policy tends to curb excessive risk-taking.

The Company's remuneration policy is thus tailored to reflect the objectives set by the Group, while striving to adapt them to the various employee categories and the specific features of the Insurance market.

For the Company, it is a general principle of the performance based remuneration that it is awarded in a manner which promotes sound and effective risk management and does not induce or encourage excessive risk-taking beyond the level of tolerated risk. This is done by ensuring that the criteria chosen for targets are appropriate.

Governance

On a day to day basis the management of remuneration is carried out by the Managing Director and HR Business Partner.

The Board has decided that, given the size and profile of the Company, the establishment of a Remuneration Committee is not warranted. The Board is satisfied that there are robust systems in place for measuring and monitoring remuneration of staff and management in alignment with performance and the business strategy of the Company.

The Remuneration Policy is in line with the business strategy, objectives, values and long-term interests of the Companies and Group.

B.1.3.2 General principles objectives and governance framework for CACI's Remuneration Policy

Employees

Initial salaries for posts are determined by management based on a range of factors including, benchmarking on the basis of salary surveys in the local market, individual experience and competences and Group budgetary guidelines. Proportionality is applied and in considering the nature, scope and complexity of the business activities, the underlying risk profiles of the business activities that are carried out is taken into account.

A formal salary review is conducted by management each year with each employee and salaries may be adjusted based on local market conditions and to take account of individuals increase in skills and competencies. A Performance Management System operates to:

- Create a clear direction for employees by ensuring that work is aligned with the strategic efforts and directions of the company;
- Assist employees to improve performance;
- Provide an equitable and transparent framework for regular and constructive discussions between managers and employees;
- Create a process for determining how performance should be rewarded, improved and identifying unsatisfactory performance.

An individual-related bonus may be paid to all permanent employees contingent on achieving agreed targets.

In addition a collective bonus may be granted based on a series of group objectives which are proposed each year by the Managing Director in consultation with the CACI S.A. group. The latter is used as the determination for the variable element of the bonus scheme.

B.1.4 Main characteristics of material transactions with shareholders

The main material transactions during the 2018 financial year can be classified under the following heading:

Dividends

Changes in shareholders' equity during 2018 were largely triggered by a dividend payment to its shareholder Space Holding (Ireland) and ultimately to CACI S.A. and Space Lux S.A. during the year:

Distribution in cash amounting to an interim dividend € 1,268k (2017: € 1,236k).

B.2 Fitness and Probity

B.2.1 Overview and requirements

The Crédit Agricole Assurances Group and the Company has formally defined the rules for assessing and documenting the (individual and collective) fitness and probity of the relevant individuals (Board members, effective managers and key function-holders) in its "fitness and probity policy for the Crédit Agricole Group's insurance companies". This policy is reviewed annually by the Board.

B.2.2 Regulatory fitness and probity requirements

Regulatory fitness requirements

Collective fitness of the Boards of Directors

Collective fitness is assessed based on all the qualifications, knowledge and experience of its members. It reflects the various duties allocated to each of these individual members to ensure appropriate diversity of qualifications, knowledge and relevant experience. The ultimate goal is to guarantee the undertaking is managed and supervised in a professional manner.

Individual fitness of the directors, effective managers and key function-holders

The assessment of individual fitness:

- For directors: is a means of both assessing individual functions they are responsible for and determining collective fitness
- For effective managers and key function-holders: reflects qualifications and experience in a manner commensurate with their remit. It also reflects whether they have previously held office and all the training they have received throughout their term in office.

<u>Skills</u>

Five areas of skills are listed in the Solvency II regulation for assessing individual and collective fitness. They are insurance, financial, accounting, actuarial and management.

The Board of Directors must collectively possess the requisite knowledge and experience of insurance markets and capital markets, corporate strategy and business models, governance systems, financial and actuarial analysis and of the statutory and regulatory requirements applicable to the insurance undertaking.

Regulatory probity requirements

Principles

Probity is assessed by ensuring that each individual has not been convicted of an offence related to money-laundering, corruption, trading in influence, misappropriation of corporate assets, drug trafficking, tax fraud, personal bankruptcy, etc. Individuals' reputation and integrity are also taken into account in the assessment.

Unfit persons

Individuals who are convicted of such an offence must leave office within one month of the court's definitive ruling.

Evidence

Evidence is required to support probity and consists, at the very least, of submission of criminal records or, failing this, an equivalent document issued by a competent legal or administrative authority.

Regulatory requirements to notify the supervisory authority

The supervisory authority must be notified of all active effective managers and key function-holders and of all appointments and reappointments.

The Compliance Officer is responsible for identifying the requisite information for preparing notifications submitted to the Central Bank of Ireland.

B.2.3 Fitness and probity assessment and documentation process

Arrangements for assessing fitness

Individual fitness

The assessment is based predominantly on the experience gained (current duties, previous appointments, etc.), and the assessment principles adopted reflect:

- For effective managers and key function-holders: the assessment of their skills, in all five areas for effective managers and in their particular area of responsibility for key function-holders, which will be based on their qualifications, previous appointments, experience, training attended, which will be presented in detail in the submissions sent to the Central Bank of Ireland in respect of the duties they perform within an insurance company.
- For directors: the assessment of their fitness in all five areas (listed in section 2), which is based on their qualifications, previous appointments and experience and authorisations in the management role they perform.

A supporting document has been prepared to help list qualifications, appointments, experience and training attended. All directors and senior managers complete this document entitled "Assessment and documentation of Skills/Experience/Knowledge".

This tool for assessing individual competence should be completed for the first time prior to the entry into force of the Solvency II on 1 January 2016 and since then updated after every training course or change in appointments.

Collective fitness

The collective fitness of the Boards of Directors is assessed based on consideration of all directors' individual skills. The qualifications, appointments and experience should all be brought to bear and the level of competence in the five areas required by the Solvency II Directive verified to establish and offer training plans for directors.

Together with the document requested for assessing individual fitness, a questionnaire evaluating the expected level of skills in each of the five areas has been introduced for directors. This is known as the "Self-assessment of Solvency II-related knowledge" questionnaire. For directors already in office, it was completed on the introduction to the Solvency II framework on 1 January 2016. For new directors, it should be completed upon their appointment.

Training plan

The results of the skills evaluations are analysed to determine the training plans that need to be implemented.

 Effective managers and key function-holders: upon their appointment and depending on the needs identified, training plans may be arranged and followed by effective managers and key function-holders on an individual basis Directors: the training plan proposed is identical for all the members of the same board. Even so, particular points may be focused on at the request of one director, either backing up the collective training plan or taking place in sessions arranged specially for one individual

B.3 Risk management system

B.3.1 Risk management system

CACI operates an effective risk management system which conforms to the Crédit Agricole Assurances group (CAA group) risk strategy and in the operating principles of the insurance risk management business line. This has a matrix structure, with entity-level organisations one axis and Group approaches by type of risk on the other. The Chief Risk Officer is responsible of the overall supervision of risks within CACI.

To ensure the implementation of its objectives, CACI defines the control and monitoring framework for the various risks to which it is exposed (financial risks, technical risks and operational risks).

In particular global limits and relative warning levels, the processes and the necessary procedures of information to permanently reveal, measure, control, manage and declare, the risks to the individual and aggregated levels, to which they are or could be exposed as well as the interdependences between these risks in the risk management policy.

Risk mapping is a tool that can be used to identify and assess the risks to which the Company is exposed. It harnesses the measurement systems already in place, which have been standardised within CACI – risk dashboard, operational risk mapping updated on a regular basis, results of permanent control indicators, incident and operational loss compilation, audit assignment conclusions, etc. Aside from identifying the principle risk exposures, CACI permanently monitors the risks related to its activities.

The Risk Strategy is reviewed and modified annually by the Risk Committee. This document is directly linked to the "Risk Appetite Statement" which aims to ensure:

- That CACI has sufficient capital to meet policyholder obligations as they fall due by maintaining sufficient capital to withstand adverse shocks;
- That CACI has enough available assets to cover its solvency capital requirements;
- That CACI comply with the regulatory requirements, the CAA policies and the rules of good management.

This risk appetite statement reflects the current approach whereby measures are set for various exposures which are then monitored to ensure compliance. This aligns with CAA's current approach to risk monitoring. This is reviewed at least annually by the Risk Committee and Board at their meetings.

A quarterly risk dashboard is produced for CACI, which feeds from indicators normalized by risk management and which allows monitoring of the risk profile and identifies the possible deviations. Any deviation is presented to the board and there are provisions to report to the Central Bank of Ireland (linked to the level and indicators associated with each risk) if necessary.

Senior management and key functions all contribute to risk management system process whether through writing policies, exercising required controls and proposing improvements.

B.3.2 Own Risk and Solvency Assessment (ORSA)

The Own Risk and Solvency Assessment (ORSA) is produced by CACI on a solo basis and also for inclusion on a consolidation basis for CAA group. It is overseen by the Risk Management function, with a special contribution from the Actuarial and Finance functions, and is predicated on the existing risk management framework (Risk Strategy in particular).

The ORSA approach is integrated into the operation of the company and is part of the decisionmaking processes in place, both at the strategic levels or even operational management. The Company synchronizes its ORSA with the preparation of its budget process (medium term Plan) and use the results and analyses to refresh, consistent with budget items and capital planning, its framework of palatability and its policies. At the operational level, allocation studies, pricing include economic ORSA criteria.

The ORSA (solo basis and group basis) is carried out annually but may be updated during the year in the event of a major change in the environment or risk profile. It is derived from calculations and information produced by entities at solo level based on use of the standard formula, the overall consistency of which is safeguarded by the reference guidance framework established by CAA:

- Group forward-looking ORSA guidelines setting out key points of methodology;
- Group ORSA scenarios applied by all the entities and established in line with the CAA Group's consolidated risk profile. That does not exclude the insurance companies from supplementing these with scenarios capturing the significant risks affecting them and not reflected in Group scenarios;
- A set of common indicators shared at Group level used as input for the minimum common base of the Group and entities' risk dashboard and thus facilitating assessment of the risk profile at every level, the aggregation of the indicators and their analysis.

The ORSA exercise in 2018, which covered three regulatory assessments of overall solvency needs, continuous compliance and adequacy of the assumptions of the standard formula to the risk profile, the selected scenarios for prospective evaluations have focused mainly on financial stress, given the predominance of financial risk for the CAA group. The financial scenarios analysed included various combinations and severities over an extended period of time of low interest rates, a bonds crash, strong increase in bond spreads and strong decrease in equities. Other non-economic scenarios included a more adverse impact on lapses and claims rates for the French mortgage business as a result of the new Loi Bourquin which allows policyholders to cancel their insurance annually which was introduced at the start of 2018, the impact of an increase in claims rates generally and the impact of higher levels of new business. For each of these scenarios, the assumptions of activity have been adapted to take into account the likely behaviour of the insured.

These works provide evidence on the needs of the Group's financing, in quality and quantity, which allow to define the possible operations of funding to implement (this is discussed in Section E). They also help to identify areas of action in the case of evolution toward one of the adverse scenarios.

B.4 Internal control system

Internal control is defined as a set of measures implemented to ensure an adequate level of control on activities and risks of any kind to which the entity is exposed, safeguarding compliance (with the regulations), security and efficiency of operations.

The internal controls of CACI under the responsibility of the Risk & Permanent Control Department ensure there is an adequate internal control framework in place, organised along the lines of the following common principles:

- exhaustive coverage of participants' activities, roles and responsibilities, with the general management directly involved in the organisation and operation of the internal control framework;
- clear definition of tasks, effective segregation of commitment and control functions, decisionmaking processes based on formal and up-to-date delegations of authority;
- formal and up-to-date standards and procedures, especially from an accounting perspective;
- control system consisting of permanent controls embedded in the processing of operations (1st line) or performed by operational staff who did not set in motion the operations being controlled (2nd line 1st level) or by dedicated staff (2nd line-2nd level), and periodic controls (3rd line) performed by group internal audit.

Permanent controls plans are articulated around a local control plan consisted of controls targeted with regard to the level of critical degree assigned to the processes and to the most significant risks identified in the annual risk mapping. Level 1, 2.1 (defined with the managers of process) and 2.2, and of a reference items "key" level controls 2.2 established by the Group Risk Management Division (DRG), concerning the quality and the smooth running of the monitoring system and the risk management and control.

Each Department is responsible for calculating indicators and implementing a first level of controls.

Risk & Permanent Control Department monitor indicators and organize a second level of controls. A permanent control system is in place with quarterly review raised during the Group Risk and Permanent Control Committee and the CACI Risk Committee.

Three different functions watch the coherence and the efficiency of the internal control system and the respect for these principles, on the whole scope of internal control of CACI:

- Risk and Permanent Control are responsible for both the permanent control and risk management framework;
- Compliance Manager & DPO who oversees alignment and coordination in tandem with Group compliance officers;
- Periodic control (internal audit function), which takes action across the entire CAA Group (including the Risk Management and Permanent Control, and Compliance functions), based on an operating method governed by an audit policy

The Compliance Risk control is integrated into the whole permanent controls system: risk mapping, local and strengthened control plan, and annual reports. These elements contribute to good interaction. Regular links also exist with the internal audit during the preparation of the assignments, and during the audit, the reports and the recommendations issued feeding action plans used, as and whenever necessary, to update the risk mapping.

The Head of Compliance is authorised by the Central Bank of Ireland as a Pre-Approved Control Function under its Fit & Proper Regime.

The Compliance function covers, the application of the Credit Agricole Group "FIDES" policy, which covers operational procedures; defines the permanent controls plan; and compliance risk management identified during the establishment or the updating of the risk mapping. In addition the Compliance function will also coordinate training programmes; provide information to employees and management and; to issue compliance opinions on various topics, in particular during the launch of new products or new activities to the New Activities and Products committee.

The Compliance Manager and DPO is Permanent Secretary of the New Activities and Products Committee and the Company Secretary is the Chairman.

The Compliance Manager & DPO presents annual objectives to the first Audit Committee meeting of each year and provides a report to the Board quarterly. The Compliance Manager & DPO reports annually to the Board in relation to AML and Terrorist Financing.

B.5 Internal audit function

B.5.1 General principles

The Internal Audit function conducts its activities in accordance with the Internal Audit Policy approved in 2018 by the Board of Directors of the Crédit Agricole Assurances Group and CACI. This policy – firmly embedded in the framework laid down in the Solvency II Directive – is reviewed on an annual basis. It also complies with the principles and standards laid down by the Crédit Agricole Group's Audit-Inspection business line (LMAI).

The Internal Audit function has operated centrally since 2010 within Crédit Agricole Assurances' Internal Audit Division (hereafter called "DAA" - Direction de l'Audit des Assurances). It has 21 employees in Paris and also draws on LMAI's methodological resources and standards. DAA covers the entire scope of the Crédit Agricole Assurances Group's internal control perimeter. It also controls directly CACI's subsidiaries in France and in Ireland: CACI Life, CACI Non-life, Finaref Vie, Finaref RD, CACI Re and their Outsourced Essential Service providers.

Following an assignment conducted by the IFACI (French audit and internal control institute) in May 2015, DAA gained a quality accreditation on 17 September 2015, certifying its compliance with the requirements of the Global Institute of Internal Auditors' professional standards.

B.5.2 Role of the Internal Audit function

DAA is responsible for discharging the Crédit Agricole Assurances Group's Internal Audit function as defined in the Solvency II Directive and "Periodic control" as defined in Article 17 of the decree of 3 November 2014. DAA conducts off- and on-site audit assignments in order to cover all the entities, activities, processes and functions falling within the scope of the Crédit Agricole Assurances Group's internal control perimeter in France and across the international network (no "sanctuaries"). It also encompasses governance and the activities of the three other key functions defined in the Solvency II Directive. Lastly, it also extends to the outsourcing of services or of critical or important operational functions as defined in the Decree of 3 November 2014.

The annual audit plan is prepared using a risk-based approach. It also employs a risk mapping across the full breadth of activities and the entire system of governance, as well as expected changes in the activities. Both the Crédit Agricole Assurances Group and each of its subsidiaries individually are involved in its design. At these levels (Group and subsidiaries), it gives rise to the formulation of a multi-year audit plan providing an extensive review of activities over a period not exceeding 5 years (reviews may be more frequent, depending on the risk assessment). The audit plan is reviewed annually by the Audit and Accounts Committee for approval by the Board of Directors.

The duties performed by DAA represent insurance rather than advisory duties as defined by the professional standards. They aim to ensure the risk management system and internal control system are both appropriate and effective. This specifically covers:

- accurate risk measurement and proper risk management and control at the activities conducted by the Crédit Agricole Assurances Group (identification, recording, control, hedging);
- appropriate and effective control measures to ensure the reliability and accuracy of financial information, management and operation of the domains audited, in accordance with the framework of standards and procedures in force;
- proper implementation of the remedial measures formulated (including after assignments by the Supervisory Authorities or by the Crédit Agricole Group's General Inspection);
- assessing the quality and efficacy of the organisation's general operations.

They can thus provide the administration, management or supervisory body (AMSB) members of the Crédit Agricole Assurances Group or of its entities and the Crédit Agricole Group's Audit-Inspection business line (conglomerate) with an independent professional and objective opinion on the operations, risk management system and internal control system of the Crédit Agricole Assurances Group entities.

B.6 Actuarial function

B.6.1 Role and principles

The actuarial function is organised in accordance with the new regulatory requirements of Solvency II. It ensures the coordination and the management of the function and is based on the principle of subsidiarity: each entity of the Group CAA organises its actuarial function based on its own specific features and according to the expectations of local regulators. As described previously the Actuarial function is required to:

- coordinate the calculation of technical provisions;
- ensure the appropriateness of the methodologies and underlying models used as well as the assumptions made in the calculation of technical provisions;
- assess the sufficiency and quality of the data used in the calculation of technical provisions;
- compare best estimates against experience;
- inform the Board of the reliability and adequacy of the calculation of technical provisions;

- oversee the calculation of technical provisions in cases where there is insufficient data quality (as set out in Article 82 of the Directive);
- express an opinion on the overall underwriting policy;
- express an opinion on the adequacy of reinsurance arrangements; and
- Contribute to the effective implementation of the risk-management system, in particular with
 respect to the risk modelling underlying the calculation of the capital requirements and to the
 Own Risk and Solvency Assessment.

B.6.2 Key deliverables

The following key deliverables were made during the year:

- Production of quarterly and annual QRTs;
- Production of ORSA;
- Production of Sensitivities at half year-end and year-end;
- Production and improvement of Analysis of Change/Variation Analysis;
- Update of Solvency II Reserving Policy including improved documentation of expert judgements;
- Continued implementation of quarterly control process around production of Solvency II figures.

B.7 Outsourcing

B.7.1 General Principles

The outsourcing policy:

- Establishes what is considered as falling under the outsourcing heading, especially with regard to Solvency II obligations;
- Establishes criteria used to classify an outsourced essential activity (OEA) based on the Solvency II Directive;
- Applies the Crédit Agricole Assurances Group's guidelines for its subsidiaries in the formulation and implementation of their own outsourcing policy;
- Identifies the associated responsibilities; and
- Outline the monitoring and control arrangements for outsourcing.

B.7.2 Intra-group outsourcing arrangements

The outsourcing policy consists of a set of guidelines that apply to the Company in accordance with the Group's policy.

B.7.3 Critical or important activities

CACI outsources critical or important activities (other than Key Functions) in relation to three areas:

(i) IT and systems technology

CAAGIS handles back-office IT services: it is a joint venture between Crédit Agricole Assurances and the Crédit Agricole Regional Banks. Its primary role is to support CAA's development by offering a range of IT solutions and services geared to insurance. A committee bringing together CAA and CAAGIS meets on a quarterly basis. Each entity also meets with CAAGIS to keep track of the outsourced activities. Group IT division transformation have taken place effective January 2019

(ii) Asset, Investment management and custodian

Amundi (the Crédit Agricole S.A. Group's asset management company, majority-owned by the Group) has been entrusted with a management agreement for its investment portfolio: it is a leading investment management company in France and Europe, providing a full range of products across all asset classes and the principal currencies. An Amundi/CAA Risks Committee is held on a monthly basis to monitor the risks arising from outsourced activities. Other committees have also been set up, including one bringing together the investments division with the portfolio managers to track the various asset classes.

(iii) Distribution and third party administration

The outsourced activities control (OAC) team monitors the outsourced distribution and third party administrator networks.

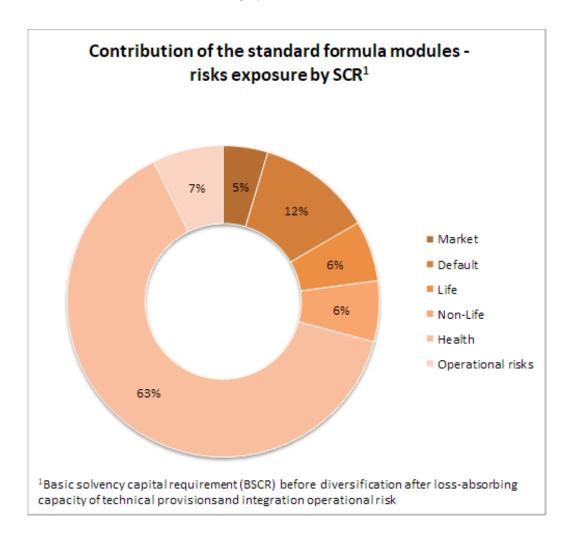
C. RISK PROFILE

C.1 Introduction

The risk profile of the Company is described throughout this section is the result of risk mapping; a tool that can be used to identify and assess the risks to which the Company is exposed to. This risk profile is used as the basis for the calculation of the Company's capital needs.

The risks, health, life and non-life underwriting arising from the importance of protection products and counterparty default and market risk, are covered by the standard formula. This also covers the other technical risks and operational risks. The risks that have no correspondence in the standard formula (liquidity risk, spread on sovereigns, reputation...) are, like all the risk factors identified, managed and monitored to provide an early warning to management should deviation from the current framework be observed, or are analysed via stress scenarios.

At year end 2018 the Company's solvency capital requirement amounted to \in 11,959k. The graph below shows the BSCR before diversification plus operational risk of \in 15,096k. The main component of the risks exposure¹ is the underwriting risks (health, life and non-life) 76% followed by counterparty default and market risk as illustrated in the graph below:



C.2 Underwriting Risk

The largest risk to which the Company's' SCR is exposed is the underwriting risks of health, non-life and life which account for 76% of the risks exposure. The overall exposure has materially increased this year due to a new reinsurance treaty with CACI Nonlife. This new agreement cedes some of the health risks from a generation of mortgages on French branch from CACI Non-Life to CACI Re.

Health underwriting risk

The Company is exposed to the frequency risks and exceptional risks (occurrence of large claims) and biometric risks (disability/invalidity). Health underwriting risk represents the first risk for the Company, accounting for 63% of the risk exposure at year-end 2018. The largest risk drivers are disability, lapse and CAT risk, due to health covers proposed in the Company's products.

Life underwriting risk

The Company has exposure to biometric (longevity, mortality, incapacity, long-term care). The "catastrophe" risk linked to a mortality shock (pandemic, for example) would affect the results of the death & disability business. At year-end 2018, exposure to life underwriting risk accounted for 6% of the risks exposure. The largest risk drivers are death, lapse and CAT risk, due to death covers proposed in The Company's products.

Non-Life underwriting risk

The Company is exposed to the frequency risk and exceptional risk, whether due to catastrophe risk or the occurrence of large claims. At year-end 2018, non-life underwriting risk accounted for 6% of the risks exposure. The largest risk driver is the Premium and Reserve Risk linked to the premium levels for the Unemployment risks proposed in the Company's products.

C.2.1 Principal risk management and mitigation techniques

In life protection business, anti-selection and inadequate pricing risks are monitored by:

- Implementation of the underwriting framework defined by the Company when designing products, covers, etc.;
- The underwriting policy implemented by the retail banking networks and financial partners;

The catastrophe or surge in claims risks are monitored through implementation of the reinsurance policy.

The ratio between claims - reported, settled or reserved - and premiums earned represents the key indicator for monitoring risk and is compared against the target ratio built on the basis of a standard claims experience scenario.

C.2.2 Principal types of concentration

The bulk of activity is derived from French business (77%) followed by Portuguese business (12%). At 31 December 2018, the Health, Life and Non-Life businesses accounted for respectively 83%, 8% and 8% of the underwriting risks. This reflected the relative diversification of CACI Reinsurance's businesses.

C.2.3 Sensitivity factors

The main underwriting risk incurred by the Company is disability risk. The Company performs annual experience analysis for each portfolio. The methodology of this analysis is detailed in CACI Reinsurance reserving policy documents. In addition, the company has calibrated the mortality ORSA stress-test: 1/40 years claim deviation, without any reaction from the Company (no change in pricing policy, no change in dividend policy...), which is more an illustrative "worst case" scenario than a real possibility.

C.3 Market Risk

At year-end 2018, market risk accounts for 5% of the risks exposure, taking into account the diversification of the investments the main risks can arise from:

- Interest rate risks
- Equity and property risks
- Currency risk
- Counterparty risks, from both the default risk and the trends of the spread reflecting issuer risk.

C.3.1 Risk exposure

The market risk mainly comes from the spread risk and to a lesser extent to the currency risk.

The currency exchange rate risk is low, reflecting the Company's low exposure to the risk of change given the hedging policy. Concentration risk is marginal which illustrates the diversification policy implemented by the Company, through compliance with the concentration limits.

Exposure to sovereign bonds (and guarantees of State) is concentrated mainly on French and EU (European Investment Bank).

C.3.2 Principal risk management and mitigation techniques

The Company applies the "prudent person" principle when making investment or divestment decisions, drawing on both the analyses made by its Investment Department and the information provided by external service providers (Financial institutions, asset managers, rating agencies, etc.) and, taking into account the risk appetite framework The Company has set itself. The different management and risk reduction techniques outlined below also apply to the implementation of the principle of the prudent person. In addition, rules have been put in place to prevent conflicts of interest (the role of the Company's Compliance) and to secure the process in the event of a new type of investment.

Spread risk

Counterparty risk – and trends in the spread reflecting this risk – is controlled through limits set on the allocation of issues within the various rating brackets.

Risk teams at Amundi (to which portfolio management is outsourced) analyse and closely monitor issuer risk. Quarterly portfolio reviews with Amundi (incorporating sector themes arising from the economic environment), backed up by reviews with Crédit Agricole S.A. Group's Risk Management Division make for a pro-active management approach. Where necessary, issuers may be added to a watch list (valid across the CAA Group, listing issuers in which investments are prohibited) or a disposal programme may even be implemented on risk grounds.

Interest-rate risk

The Company can handle sustained upward or downward movements in interest rates in various different ways. These tactics include:

- a prudent profit participation policy and the build-up of reserves (provisions for surpluses and capitalisation reserves for policyholders);
- portfolio duration adjustments to match the expected run-off of liabilities;
- Retention of cash or marketable fixed-income assets with a modest impact on capital gains and losses.

The Company dashboard incorporates indicators tracking these levers: such as average portfolio rate of return, fixed-income portfolio hedging rate, reserves allowance, etc.

Diversification asset risk

Aggregate limits are set on diversification investments (non-fixed income) and individually for each asset class.

Concentration risk

The risk of concentration on a single financial or industrial counterparty is controlled by limits (stated based on total outstanding) on total fixed-income and equity outstanding calibrated according to the issuer's rating.

Concentration on sovereign and related issuers is subject to individual limits reflecting the debt to GDP ratio and country rating, with controls applying on a case-by-case basis to sovereign issuers from peripheral euro-zone countries.

Holdings of securities issued by the Crédit Agricole Group are also tracked in relation to specific limits based on the seniority and maturity of the debt.

In addition to the reporting produced by the asset manager, monthly reporting on financial risks tracks the use of these limits (compliance or not, advance warning where the limit is close by) and the appropriate level of the hierarchy is notified of the corrective measures to be taken if an overrun occurs.

C.3.3 Concentration

Taking these management measures into account, the concentration risk is negligible. The diversification of CACI's portfolio is also managed by sector; by country and by ratings.

Investments in diversification assets must also comply with unit and category concentration rules (e.g. size of the top 10 for physical property).

C.3.4 Sensitivity

Stress scenarios for financial risks are drawn up as part of the own risk solvency assessment (ORSA) an exercise that assists the Company in its strategic direction. They provide a forward-looking vision over the planning horizon of the solvency requirement, including the dividend pay-out and financing assumptions underpinning the plan.

In the 2018 ORSA, the scenarios incorporating a stress factor from 2018 encompassed:

- Sovereign Stress: lower interest rates, large drop in equity values in 2019 and 2020 and an increase in government and corporate spreads in 2019;
- Taux Bas: substantially lower interest rates, a decrease in corporate spreads and drop in equity values in 2019 and 2020;
- Croissance Soutenue: an increase in interest rates, an increase in corporate spreads and a decrease in equity returns from 2020.

The most adverse of these scenarios would be Sovereign Stress and Taux Bas, which impacts the bonds, which represent the majority of the assets portfolio.

Financial sensitivity analysis was also conducted on the solvency ratio at 31 December 2018. This focused on the principal risk factors taken first in isolation (equities, fixed-income, spreads), then combined. The assumptions adopted are outlined below:

Standalone financial sensitivity factors:

Sensitivity	Tag	Description
0 – Central Scenario	Baseline	QIS 31/12/2018
1 – Increase of Rates Scenario (50bps)	Stress IR Up 50	+ 50bps
2 – Decrease of Rates Scenario (50bps)	Stress IR Down 50	- 50bps
3 – Decrease of Equity Scenario	Stress Equity Level	-25%
4 – Increase of Equity volatility Scenario	Stress Equity Vol	+25%
5 – Increase of corporate spreads Scenario	Stress Spreads Corporate	+75bps
6 – Increase of sovereign spreads Scenario	Stress Spreads Govies	+75bps
7 – Combined Scenario	Stress Combined	Interest Rates Down / Equity Down / Spreads Up

Combined financial sensitivity scenario detailed:

Common Sensitivity	Combined Sensitivity			
	Decrease of Equities	-15%		
	Decrease of Interest Rates	-25 bps		
	lates	Corporate	Govies	
Equity – Interest Rates – Spread		AAA and AA : +70 bps		
	Increase of spreads	A : +110 bps	+85 bps	
		≤ BBB and unrated : +140 bps	100 000	

The most significant of the sensitivities for CACI Reinsurance was the Combined scenario.

C.4 Counterparty default risk

C.4.1 Risk exposure

Counterparty default risk represents 12% of the risks exposure at year-end 2018.

The exposure of the Company to counterparty default risk is mainly driven by cash at banks as most of exposure on reinsurers is hedged through the implementation of pledges which constitute collaterals.

C.4.2 Principal risk management and mitigation techniques

Financial counterparties:

Cash is not generally left in current accounts, but invested in money market mutual funds.

Reinsurance counterparties:

Tight control on reinsurers' default risk is founded on the CAA Group's internal standards as follows:

- firstly, the financial strength of the reinsurers selected (with the exception of internal group reinsurers): A- or higher (based on a conservative approach of using the lowest financial strength rating awarded by S&P, Moody's and Fitch). The ratings of the reinsurers with which the CAA Group deals are tracked on a monthly basis;
- rules on the dispersion of reinsurers (by treaty) and concentration limits on the premiums ceded to
 a single reinsurer defined by each of the insurance companies that monitors them. Exposure
 reporting in terms of the concentration of overall premiums ceded across the CAA Group to the
 various reinsurers is carried out on an annual basis;
- measures to secure the provisions ceded thanks to standard collateral clauses (first-ranking pledge of cash or, failing that, financial instruments satisfying quality criteria).

C.4.3 Principal concentrations

The Company has no dominant concentration in its investments.

C.5 Liquidity risk

C.5.1 Risk exposure

Insurance companies should be in a position to cover their liabilities falling due. The risk derives from the possibility of having to realise capital losses to deal with adverse situations efficiently (unfavourable market conditions, claims experience).

This risk, which is has no correspondence in the standard formula, is monitored using different approaches which will be described in the next section.

Expected profit included in future premiums:

The expected profit included in net future premiums (EPIFP) at 31 December 2018 amounted to minus €3,601k. The EPIFP is the difference between the Best Estimate Liabilities and the Best Estimate Liabilities assuming no future premiums are received relating to existing business.

C.5.2 Principal risk management and mitigation techniques

Liquidity risk is managed through a detailed investment policy which defines a minimum liquidity ratio, which is defined as the total value of cash at bank and money market funds over the total value of assets portfolio.

Liquidity risk is also controlled by comparing the duration of the assets against technical provisions and identifying any significant gap and applying corrective measures if required.

Also, liquidity is assured through investment / risk constraints about quality / rating of assets CACI has a very limited number of non-rated assets held directly, and a high proportion of good quality liquid assets.

The liquidity risk is tracked during the Asset Liability Management (ALM) committee, on a quarterly basis.

C.6 Operational risk

C.6.1 Risk exposure

Operational risk, calculated according to the methodology of the standard formula of a flat rate in percentage of the activity amounted to \in 1,109k at the end of 2018.

From a process execution perspective, the most sensitive risk areas are linked to intermediation risk upon the distribution of products; the production of financial information with a major emphasis on data quality and, generally speaking, fraudulent claims. It is usually difficult to assess accurately the cost of IT disruption, which may have implications for processing times and, also, data corruption.

Attention is also paid to the security of persons and property (criminal risk).

Compliance risks (identified primarily in the customer, product and commercial practices category) also represent a major point of emphasis from a reputational risk perspective, possibly even triggering sanctions, against the backdrop of a growing number of increasingly stringent regulations.

The main themes relate to efforts to combat money laundering and terrorist financing (international sanctions), customer protection (GDPR, complaint handling, handling of unclaimed capital).

C.6.2 Principal risk management and mitigation techniques

The Company is pursuing an operational risk programme. It entails mapping risk events (regular updates to reflect changes in the organisation, new activities or even changes in the cost of risk and findings of audit assignments), the compilation of operating losses and a monitoring and early warning framework. An action plan is drawn up to address residual risks considered as significant (after taking into account control elements).

The Business Continuity Plan (BCP) meets the Crédit Agricole S.A. Group's standards and covers the major risk scenarios (physical destruction of the IT site, the operational offices, and, virus attack and the destruction of data on a massive scale). Information security action plans continue to be implemented in a bid to enhance the monitoring of infrastructure, the time taken to address security flaws, upgrade and review permissions management and tighten up the weak signal detection system.

The New Activities and Products committee assess the compliance before entering into new markets, new partnerships or launching new products.

Business partnerships are subject to regular review by the Outsourced Activities Control to ensure the Company's insurance products are correctly sold to policyholders.

C.6.3 Sensitivity

The Company does not apply a sensitivity-based approach for operational risks.

The impact of operational risks is measured in terms of image or financial impacts via operational risk mapping. This helps to identify critical processes carrying substantial risks and the action plans needed to enhance the degree of control they provide.

C.7 Other significant risk

C.7.1 Risk exposure

Not applicable for CACI Reinsurance.

C.7.2 Principal risk management and mitigation techniques

Not applicable for CACI Reinsurance.

D. VALUATION FOR SOLVENCY PURPOSES

Introduction

The prudential reporting for CACI is produced as at 31 December 2018.

The general valuation principle for the prudential balance sheet is an economic valuation of assets and liabilities:

- i. Assets should be valued at the amount for which they could be exchanged between knowledgeable willing parties in an arm's length transaction;
- ii. Liabilities should be valued at the amount for which they could be transferred, or settled, between knowledgeable willing parties in an arm's length transaction.

The assets referred to above (i) are valued at their economic value in accordance with the following hierarchy levels:

- Level 1: quoted prices in active markets for identical assets that can be accessed at measurement date. A market is considered as active if prices are readily and regularly available from an exchange, a broker, a negotiator, and those prices represent actual transactions occurring regularly on the market in conditions of normal competition.
- Level 2: price quoted on an active market for similar assets taking into account specific characterises.
- Level 3: If no quoted price in an active market is available, undertakings should make use of valuation techniques based on a model (mark-to-model); alternative values obtained should be compared, extrapolated or otherwise calculated, as far as possible, using market data.

This may be a method based on:

- transactions involving similar assets,
- a method based on discounted future income generated by the asset, or
- a method based on calculation of the asset's replacement cost.

In most cases, Irish GAAP or IFRS provide a fair value in line with the Solvency II principles.

Foreign currencies

Foreign currency assets and liabilities are translated into euro at the rates of exchange ruling at the balance sheet date. Transactions during the period are translated into euro using an average monthly rate of exchange.

Netting of assets and liabilities

The Company compensates for an asset and a liability and has a net balance if and only if it has a legally enforceable right to offset the recognised amounts and intends to pay the net amount or to realize the assets and the liabilities simultaneously.

Use of estimates and expert judgment

Assessments required in the preparation of financial statements require assumptions and involve risks and uncertainties as to their implementation in the future. They serve as basis for the exercise of the judgment required in the determination of the carrying values of assets and liabilities that cannot be obtained directly from other sources. Future achievements can be influenced by many factors, including:

- the activities of the national and international markets;
- fluctuations in the rate of interest and exchange rate;
- the economic and political situation in some sectors of activity or country;
- changes in regulation or legislation;
- the behaviour of the insured and demographic changes

Subsequent events

The Company reinsures payment protection insurance in the Italy market. The Italian Insurance Regulator (IVASS) is carrying out a thematic review to identify potential "dormant" life policies i.e. where the policyholder died during the policy term and the beneficiaries did not claim the benefit. The Company has received some initial high level data from the cedant. More comprehensive data is needed to quantify the Company's potential exposure to dormant policies. An estimate of €416k has been included in the Claims Outstanding Reserve at the year-end in the Company's Irish GAAP Financial Statements.

D.1 Assets

Details of assets per the prudential balance sheet are shown in the table below:

(€ '000)	12/31/2018
Deferred acquisition costs	-
Property, plant & equipment held for own use	28
Investments	19,684
- Bonds (government & corporate)	18,466
- Investment funds	1,218
- Others investments	-
Ceded technical provisions	927
Deposits to cedants	18,190
Insurance & intermediaries receivables	6,819
Reinsurance receivables	863
Receivables (trade, not insurance)	226
Cash and cash equivalents	1,664
Total Assets	48,401

The transition from Irish GAAP balance sheet to the SII balance sheet comprises mainly:

 Revaluation of ceded technical reserves - € 1,475k and elimination of deferred acquisition costs - € 7,629k.

D.1.1 Intangible assets and deferred expenses

Intangible assets are identifiable non-monetary assets without physical substance. An asset is regarded as identifiable if it may be sold or transferred separately, or if it originates from contractual rights or other legal rights. Software, goodwill and insurance portfolio values are the main types of intangible assets.

The Company does not hold any intangible asset on its Irish GAAP financial statements.

Deferred acquisition costs

Deferred acquisition costs consist of the portion attributable to future years of the fees paid to intermediaries and internal acquisition costs, as arising from the allocation of expenses by intended purpose and expensed in the current year.

Expenses and deferred acquisition cost loadings under Irish GAAP are eliminated from the prudential balance sheet.

D.1.2 Tangible fixed assets

Tangible fixed assets comprise of computer equipment, office furniture and fit-out. The valuation of these assets is the same under Solvency II principles as it is under Irish GAAP principles.

D.1.3 Financial Investments

The Company investments are classified as fair value through profit or loss (monetary, equity and property funds) and fair value through other comprehensive income (most of which are fixed income securities).

The valuation of investments is the same under Solvency II principles as it is under Irish GAAP.

D.1.4 Technical provisions ceded

Ceded technical provisions (reinsurer share) are revalued under Solvency II principles as described within Section D.2 below.

D.1.5 Other receivables

Insurance receivables represent amounts due from intermediaries/policyholders in respect of insurance premiums. Reinsurance receivables represent the current account due from reinsurers. There is no difference in valuation rules under Solvency II compared to Irish GAAP.

D.1.6 Deferred tax assets

A deferred tax asset is recognised insofar as it is probable that the entity will have taxable profits (other than those already taken into account on the prudential balance sheet) available against which these temporary differences, tax losses and unused tax credits can be used.

The valuation of the deferred taxes in the economic balance sheet is calculated by comparing the value of the assets and liabilities in the prudential assessment with their tax value. Deferred taxes recognised in the prudential balance sheet are the product of:

- temporary differences (arising in particular from the application of fair value) between the prudential value and the tax value of assets and liabilities,
- unused tax credits and tax loss carried forward.

A recoverability test was conducted during the fiscal year. There is no difference in valuation rules under Solvency II compared to Irish GAAP.

D.1.7 Cash and cash equivalents

The Company holds a number of current accounts with financial institutions to cover operational aspects of its business.

There is no difference in valuation rules under Solvency II compared to Irish GAAP.

D.2 Technical provisions

D.2.1 Summary of technical provisions

The following tables present a breakdown of technical provisions stated under the prudential approach. The technical provisions for health (similar to life) are significantly higher than in 2017; this is due to the new reinsurance treaty with CACI Non-Life:

_(€ '000)	2018
Technical provisions – non-life (excluding health)	1,735
Technical provisions – life (excl. health and index-linked and unit- linked)	9,430
Technical provisions - health (similar to life)	14,260
Total technical provisions	25,425

_(€ '000)	Non-Life	Life	Health	Total
Gross Best Estimate Liabilities (BEL)	1,465	9,162	11,560	22,187
Risk margin (RM)	270	268	2,700	3,238
Technical provisions – life (excluding health and index-linked and unit-linked)	1,735	9,430	14,260	25,425

The variation in valuation per Irish GAAP and Solvency II of gross technical provisions are as follows:

• Technical provisions - €5,424k in respect of revaluation to Solvency II principle

D.2.2 Valuation principles

The value of technical provisions under Solvency II is the sum of the Best Estimate (BE) of the provisions plus a risk margin (RM).

The BE represents the most accurate estimate of commitments towards policyholders.

The BE is calculated:

- consistently with the market information available at the valuation date;
- based on an objective and reliable approach; and
- in line with the regulatory framework in force locally.

The BE gross of reinsurance is calculated as the present value of probable future cash flows arising from pay-outs to policyholders and management costs incurred in administration of these commitments through to their maturity, less any premiums receivable under portfolio contracts (subject to contract boundaries). Uncertainty is inevitable in the calculation of the BE and is compensated by the consistent application and monitoring of assumptions.

The RM is the provision amount in addition to the Best Estimate, calculated in such a way that the total amount of provisions shown on the balance sheet matches that which a benchmark entity would require to honour the insurer's obligations. The RM is calculated directly net of reinsurance.

Accordingly, Solvency II provisions differ from Irish GAAP provisions in that they are valued prospectively, cash flows are discounted systematically and explicit levels of prudence are removed in order to reflect a best estimate value.

Simplifications used:

The proportion of un-modelled business is aimed at less than 5% of premium and 5% of statutory reserves at each projection period. For the un-modelled, CACI assume that the BEL is equal to the current net of reinsurance statutory technical provisions net of deferred acquisition costs.

D.2.3 Segmentation

The assignment of an insurance obligation to a line of business reflects the nature of the risks arising from the obligation. The legal form of the obligation is not necessarily determinative of the nature of the risk.

Where a policy covers insurance obligations in several lines of business, the assignment to each line of business is not required if only one of the lines of business is material.

D.2.4 Initial recognition

Obligations are recognised based on the insurer's obligation, either because a contract has been signed or because the contract cannot be repudiated by the insurer.

D.2.5 General valuation principles

D.2.5.1 Valuation - Cash flows

The BE gross of reinsurance is calculated as the present value of probable future cash flows arising from pay-outs to policyholders and management costs incurred in administration of these commitments through to their maturity, less any premiums receivable under portfolio contracts (subject to contract boundaries).

The cash flow projections are predicated on assumptions concerning policyholders' behaviour. These assumptions cover, in particular, surrenders and lapses.

By definition, these rules are specific to each portfolio of the company. All these assumptions are documented and approved by the entity's management.

D.2.5.2 Valuation - Granularity of projections

Contracts are analysed on a unit-by-unit basis, then pooled into homogeneous risk groups for modelling purposes.

The risk groups defined to value technical provisions are homogeneous based on the following criteria:

- Nature of the guarantee,
- Time point of the guarantee (e.g. when they occur/are reported),
- Type of business (entity's direct business, acceptances, etc.),
- Currencies in which claims are settled,
- Type of outflow of claims.

D.2.5.3 Valuation - Contract boundaries

The boundary date of the contract is defined as the first date on which:

- The insurer has the unilateral right for the first time to terminate the contract,
- The insurer has the unilateral right for the first time to reject premiums, or
- The insurer has the unilateral right for the first time to amend premiums or guarantees in such a way that the premiums fully reflect the risks.

The premiums paid after the boundary date of an insurance/reinsurance contract and the associated obligations are not taken into account when calculating the Best Estimate.

Irrespectively of the previous provisions, no future premium is taken into account in the calculation of the Best Estimate where a contract:

- Does not provide for indemnification of an event adversely affecting the policyholder to a material extent,
- Does not provide for a material financial guarantee

In particular, future premiums for products sold by the company are recognised for:

- Multi-year contracts under which the insurer does not have the right to amend the premium, refuse it or terminate the contract prior to expiry of the contract,
- For annually renewable risk contracts, periodic premiums will be projected through to the policy's first anniversary following the valuation date of the BE.

D.2.5.4 Valuation - Expenses

The cash flow projection used to calculate the BE takes into account all the following expenses:

- Administrative expenses,
- Investment management expenses,
- Claims management expenses,
- Acquisition expenses.

General expenses incurred in servicing insurance and reinsurance obligations are taken into account. Expenses are projected on the assumption that the undertaking will write new business in the future.

Expenses are allotted at the level of homogeneous risk groups segmented using at the very least the lines of business (LoB) adopted in the segmentation of insurance obligations.

Administrative expenses are adjusted by the inflation rate in the projection.

The level of commission payments used in the calculations reflects all the commission agreements in force at the valuation date.

D.2.6 Valuation - Discounting

The reference yield curve used to project and discount cash flows is based on the swap rates adjusted by credit risk plus a risk premium, where appropriate.

Market swap rates are used for the first 20 years of the curve. For maturities beyond 20 years, forward rates converge over 40 years towards an Ultimate Forward Rate (UFR) for the euro. This convergence is carried out using the Smith-Wilson method.

The matching adjustment and other transitional measures proposed for Solvency II purposes on the yield curve are not used by the Company. The volatility adjuster is not included in the reference yield curve.

The transitional risk-free interest rate-term structure and the transitional deduction are not applied by the Company, as such the Company does not undertake a quantification impact of this non-application on its technical provisions, solvency capital requirement, minimum capital requirement and own funds.

D.2.7 Risk Margin

The Risk Margin is the cost of capital that would be tied up by a third party assuming the company's obligations.

The Risk Margin is calculated by discounting the annual cost (risk premium) of tying up capital equivalent to the reference SCR as defined in the regulations over the residual term to maturity of the obligations used to calculate the BE. The cost of cost of capital is set at 6% p.a.

The Risk Margin is calculated as an overall figure for each entity, and then broken down by Solvency II Line of Business. This analysis is carried out in proportion to the contribution made by the segment to the reference SCR.

Simplification used:

For its calculation of the risk margin CACI uses a simplification of running off the SCR based on the run-off of the EPV of future claims. This is similar to the approximation referred to in Article 58 (a) of the Delegated acts of using the run-off of the BEL. This approximation of using the run-off of the BEL is inappropriate for CACI business however as the BEL goes negative at some points during the runoff. CACI underwent an exercise to prove the suitability of using this simplification for all entities.

D.2.8 Valuation of ceded liabilities

Best estimate liabilities must be calculated gross of reinsurance, without deducting amounts transferred to reinsurers.

Transferred best estimates must be valued separately. The valuation of transferred best estimate should follow the same principles as those set out for gross best estimate.

Ceded future cash flows are calculated within the limits of the insurance policies to which they relate.

If a deposit has been made for cash flows, the ceded amounts are adjusted accordingly to avoid counting the assets and liabilities relating to the deposit twice.

Ceded future cash flows are calculated separately for provisions for premiums and provisions for claims payable.

D.3 Other liabilities

Details of other liabilities are shown in the table below:

(€ '000)	12/31/2018
Deposits from reinsurers	
Deferred tax liabilities	_
Insurance & intermediaries payables	6,395
Reinsurance payables	1,191
Payables (trade, not insurance)	2,321
Total liabilities (excluding technical provisions)	9,907

The valuation per Irish GAAP and Solvency II are the same except for the following items:

- Deferred tax liabilities € 148k in respect of reassessments to Solvency II principles
- Reinsurance payables € 1,343k due to elimination of deferred acquisition costs ceded

D.3.1 Other liabilities

<u>Reinsurance payable</u> comprises of the current account balance in respect of premiums ceded to various reinsurers.

<u>Insurance payables</u> comprise of additional commissions and profit sharing commission to intermediaries.

Payables comprises of accrued expenses; corporation tax payable and other expenses.

E. MANAGEMENT OF OWN FUNDS

E.1 Own funds

E.1.1 Capital management policy

The Company has implemented a policy for its own funds which are managed to respect the regulatory requirements over the long term and to ensure sufficient capital to cover future development needs and own risks. It establishes the management, monitoring and control arrangements for own funds plus the financing process if required. The policy is approved by the Board of Directors and reviewed on an annual basis.

The policy was derived in accordance with CAA group policy whereby consideration of the regulations applicable to the insurance group; the banking regulations; the regulations of financial conglomerates, the Credit Agricole Group's specific objectives and financial communication and market-related constraints. The Company own funds accommodate the following objectives:

- Complying with the solvency-related regulatory requirements;
- Contributing to the capital optimisation policy being pursued by the Group;
- Meeting the expectations of shareholders.

The level of own funds relative to the capital required is geared to its risk profile, its insurance activity, the degree of maturity of its business, its geographical position and its size.

Every year, the Capital management plan is approved by the Board of Directors as part of the process of steering own funds. This plan states the timetable for and nature of the financial transactions anticipated in the current year and over the horizon of the medium-term plan (3 years).

It draws on the capital management plans and establishes any potential capital issues and projects the impact of the maturity of own-fund items, the dividend policy, the end of the transitional measures and any other changes affecting own-fund items.

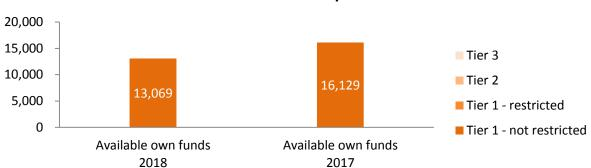
The Company follows the capital management plan and monitors any significant deviation. The Company's solvency coverage of the SCR and the MCR will be reported to the Regulator and to the Group on a quarterly basis.

E.1.2 Available own funds

E.1.2.1 Composition of available capital

The Company covers its regulatory capital charge exclusively by own funds Tier 1. All own fund items are denominated in euros and reported in thousands below.

The amount of the Company's own funds in 2018 amounted to \in 13,069k (2017 \in 16,129k) consisting of share capital (\in 13,223k) and the reconciliation reserve (\in -154k). The chart below shows the available own funds by tier:



Available own funds by Tier € '000

E.1.2.2 Subordinated liabilities

The Company does not hold any subordinated debt on its balance sheet.

E.1.2.3 Reconciliation reserve

The reconciliation reserve is an important component of equity and amounts to \in -154k at 31 December 2018. It is composed of the excess of assets over liabilities, valued for solvency purposes \in 13,069k which is reduced by other elements of basic own funds (ordinary share capital):

Components of the reconciliation reserve € '000

_(€ '000)	12/31/2018
Excess of assets over liabilities	13,069
Foreseeable dividends	-
Other basic own fund items	13,223
Other elements	-
Total reconciliation reserve	-154

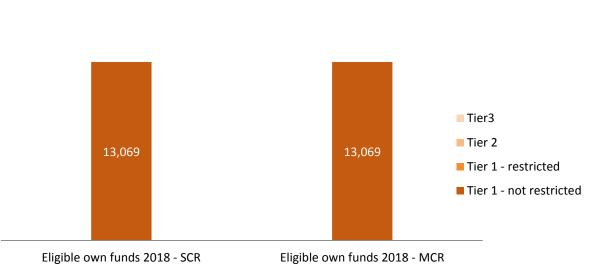
E.1.2.4 Reconciliation with Irish accounting standards

The Company's own funds reported in its statutory financial Statements as prepared under Irish GAAP (generally accepted accounting principles) amounted to \in 15,257k. The main differences between own funds Irish GAAP and Solvency II of \in 13,069k are as follows:

_(€ '000)	12/31/2018
Elimination of deferred acquisition costs (gross & ceded)	(6,286)
Revaluation of technical reserves ceded	(1,475)
Revaluation of technical reserves gross (BEL & RM)	5,424
Recognition of deferred taxes relating reassessments	148

E.1.3 Eligible own funds

There is no difference between own funds described above and Eligible own funds at 31 December 2018 of \in 13,069k (2017 \in 16,129k).



Eligible own funds €'000

E.2 Solvency capital requirement and Minimum capital requirement

E.2.1 Solvency capital requirement

The regulatory solvency capital requirement (SCR) is assessed by applying the standard formula as laid down in the Solvency II Directive. The principles governing implementation of the calculations using the standard formula, drawing on the Solvency II and Omnibus II European Directives as enacted into Irish law.

The Company's SCR amounted to \in 11,959k at 31 December 2018. Health underwriting risk is the main risk contributing 63% of the basic SCR before diversification plus operational risk; counterpart default 12%, non-life underwriting 6%, life underwriting and market risk contribute the remaining. Analysis of the risk modules as contained within the SCR quantitative reporting template:

(€ '000)	12/31/2018
Market risk	697
Counterparty default risk	1,807
Life underwriting risk	950
Health underwriting risk	9,578
Non-Life underwriting risk	956
Diversification	(3,137)
Basic Solvency Capital Requirement	10,851
Operational risk	1,109
Loss-absorbing capacity of technical provisions	-
Loss-absorbing capacity of deferred taxes	-
Solvency capital requirement	11,960

Additional information in respect of the SCR:

- The solvency capital requirement is still subject to supervisory assessment.
- The Company does not use simplified calculations for the risk modules illustrated above.
- The Company does not use undertaking-specific parameters.
- During the reporting period, there was a significant increase in the SCR for CACI Re, due to the new reinsurance treaty with CACI Non-Life which increased the Health underwriting risk.

E.2.2 Minimum capital requirement

The minimum capital requirement (MCR) calculation is based on the net value of technical provisions and the capital at risk. The result of the calculation is then subject to a floor and a cap, of 25% and 45% of the SCR respectively, subject to an absolute floor amount. The Company's MCR amounted to \notin 5,230k at 31 December 2018.

E.3 Use of the equity risk sub-module in the SCR calculation

Not applicable.

E.4 Difference between the standard formula and internal model Not applicable.

E.5 Non-compliance with the MCR SCR

Not applicable.

F. QUANTITATIVE REPORTING TEMPLATES – QRTS

The following QRT's are required for this report:

S.02.01.02	Balance sheet
S.05.01.02	Premium, claims and expenses by Business Lines
S.05.02.01	Premium, claims and expenses by country
S.12.01.01	Life and health technical provisions
S.17.01.02	Non-Life technical provisions
S.19.01.21	Non-Life claims information
S.23.01.01	Own funds
S.25.01.21	Solvency capital requirement
S.28.01.01	Minimum capital requirement

€		Solvency II val
Assets		C0010
Intangible assets	R0030	
Deferred tax assets	R0040	
Pension benefit surplus	R0050	
Property, plant & equipment held for own use	R0060	
Investments (other than assets held for index-linked and unit-linked contracts)	R0070	19,6
Property (other than for own use)	R0080	
Holdings in related undertakings, including participations	R0090	
Equities	R0100	
Equities - listed	R0110	
Equities - unlisted	R0120	
Bonds	R0130	18,4
Government Bonds	R0140	6,5
Corporate Bonds	R0150	11,7
Structured notes	R0160	,
Collateralised securities	R0170	1
Collective Investments Undertakings	R0180	1,2
Derivatives	R0190	
Deposits other than cash equivalents	R0200	
Other investments	R0210	
Assets held for index-linked and unit-linked contracts	R0220	
Loans and mortgages	R0230	
Loans on policies	R0240	
Loans and mortgages to individuals	R0250	
Other loans and mortgages	R0260	
Reinsurance recoverables from:	R0270	ç
Non-life and health similar to non-life	R0280	1
Non-life excluding health	R0290	
Health similar to non-life	R0300	
Life and health similar to life, excluding health and index-linked and unit-linked	R0310	7
Health similar to life	R0320	7
Life excluding health and index-linked and unit-linked	R0330	
Life index-linked and unit-linked	R0340	
Deposits to cedants	R0350	18 ,1
Insurance and intermediaries receivables	R0360	6,8
Reinsurance receivables	R0370	8
Receivables (trade, not insurance)	R0380	2
Own shares (held directly)	R0390	
Amounts due in respect of own fund items or initial fund called up but not yet paid in	R0400	
Cash and cash equivalents	R0410	1,6
Any other assets, not elsewhere shown	R0420	
otal assets	R0500	48,4

<€		Solvency II val
Liabilities		C0010
Technical provisions – non-life	R0510	1,7
Technical provisions – non-life (excluding health)	R0520	1,7
TP calculated as a whole	R0530	
Best Estimate	R0540	1,4
Risk margin	R0550	2
Technical provisions - health (similar to non-life)	R0560	
TP calculated as a whole	R0570	
Best Estimate	R0580	
Risk margin	R0590	
Technical provisions - life (excluding index-linked and unit-linked)	R0600	23,6
Technical provisions - health (similar to life)	R0610	14,2
TP calculated as a whole	R0620	
Best Estimate	R0630	11,5
Risk margin	R0640	2,7
Technical provisions – life (excluding health and index-linked and unit-linked)	R0650	9,4
TP calculated as a whole	R0660	,
Best Estimate	R0670	9,1
Risk margin	R0680	2
Technical provisions – index-linked and unit-linked	R0690	
TP calculated as a whole	R0700	
Best Estimate	R0710	
Risk margin	R0720	
Contingent liabilities	R0740	
Provisions other than technical provisions	R0750	
Pension benefit obligations	R0760	
Deposits from reinsurers	R0770	
Deferred tax liabilities	R0780	
Derivatives	R0790	
Debts owed to credit institutions	R0800	
Financial liabilities other than debts owed to credit institutions	R0810	
Insurance & intermediaries payables	R0820	6,3
Reinsurance payables	R0830	1,*
Payables (trade, not insurance)	R0840	2,3
Subordinated liabilities	R0850	
Subordinated liabilities not in BOF	R0860	
Subordinated liabilities in BOF	R0870	
Any other liabilities, not elsewhere shown	R0880	
otal liabilities	R0900	35,3
xcess of assets over liabilities	R1000	13,0

		Line of Business for: non-life insurance and reinsurance obligations (direct business and accepted proportional reinsurance)								
		Medical expense insurance	Income protection insurance	Workers' compensation insurance	Motor vehicle liability insurance	Other motor insurance	Marine, aviation and transport insurance	Fire and other damage to property insurance	General liability insurance	Credit and suretyship insurance
K€		C0010	C0020	C0030	C0040	C0050	C0060	C0070	C0080	C0090
Premiums written										
Gross - Direct Business	R0110	-	-	-	-	-	-	-	-	
Gross - Proportional reinsurance accepted	R0120	-	-	-	-	-	-	-	-	
Gross - Non-proportional reinsurance accepted	R0130									
Gross - Direct Business	R0140	-	-	-	-	-	-	-	-	
Net	R0200	-	-	-	-	-	-		-	
Premiums earned										
Gross - Direct Business	R0210			-	-		-		-	
Gross - Proportional reinsurance accepted	R0220	-	-	-	-	-	-	-	-	
Gross - Non-proportional reinsurance accepted	R0230									
Reinsurers' share	R0240	-	-	-	-	-	-	-	-	
Net	R0300	-	-	-	-	-	-	-	-	
Claims incurred										
Gross - Direct Business	R0310	-	-	-	-	-	-	-	-	
Gross - Proportional reinsurance accepted	R0320	-	-	-	-	-	-	-	-	
Gross - Non-proportional reinsurance accepted	R0330									
Reinsurers' share	R0340	-	-	-	-	-	-	-	-	
Net	R0400	-	-	-	-	-	-	-	-	
Changes in other technical provisions										
Gross - Direct Business	R0410	-	-	-	-	-	-	-	-	
Gross - Proportional reinsurance accepted	R0420	-	-	-	-	-	-	-	-	
Gross - Non- proportional reinsurance accepted	R0430									
Reinsurers 'share	R0440	-	-	-	-	-	-	-	-	
Net	R0500	-	-	-	-	-	-	-	-	
Expenses incurred	R0550	-	-	-	-	-	-	-	-	
Other expenses	R1200	-	-	-	-	-	-	-	-	
Total expenses	R1300	-	-	-	-	-	-	-	-	

52

S.05.01.02 Premium, claims and expenses by Business Lines

		Line of Business for: non-life insurance and reinsurance obligations (direct business and accepted proportional reinsurance) Line of business for: accepted non-proportional reinsurance						Total	
		Legal expenses insurance	Assistance	Miscellaneous financial loss	Health	Casualty	Marine, aviation, transport	Property	Total
K€		C0100	C0110	C0120	C0130	C0140	C0150	C0160	C0200
Premiums written									
Gross - Direct Business	R0110	-	-	-					-
Gross - Proportional reinsurance accepted	R0120	-	-	655					655
Gross - Non-proportional reinsurance accepted	R0130						-	-	-
#N/A	R0140	-	-	231			-	-	231
Net	R0200	-	-	424			-	-	424
Reinsurers' share									
Gross - Direct Business	R0210	-	-	-					-
Gross - Proportional reinsurance accepted	R0220	-	-	465					465
Gross - Non-proportional reinsurance accepted	R0230						-	-	-
Reinsurers' share	R0240	-	-	87			-	-	87
Net	R0300	-	-	378			-	-	378
Claims incurred									
Gross - Direct Business	R0310	-	-	-					-
Gross - Proportional reinsurance accepted	R0320	-	-	25					25
Gross - Non-proportional reinsurance accepted	R0330						-	-	-
Reinsurers' share	R0340	-	-	17			-	-	17
Net	R0400	-	-	8			-	-	8
Changes in other technical provisions									
Gross - Direct Business	R0410	-	-	-					-
Gross - Proportional reinsurance accepted	R0420	-	-	-					-
Gross - Non- proportional reinsurance accepted	R0430						-	-	-
Reinsurers 'share	R0440	-	-	-			-	-	-
Net	R0500	-	-	-			-	-	-
Expenses incurred	R0550	-	-	313			-	-	313
Other expenses	R1200								5
Total expenses	R1300								318

			Line	of Business for:	life insurance of	obligations		Life rein obliga	surance ations	
		Health insurance	Insurance with profit participation	Index-linked and unit-linked insurance	Other life insurance	Annuities stemming from non-life insurance contracts and relating to health insurance obligations	Annuities stemming from non-life insurance contracts and relating to insurance obligations other than health insurance obligations	Health reinsurance	Life reinsurance	Total
K€		C0210	C0220	C0230	C0240	C0250	C0260	C0270	C0280	C0300
Premiums written										
Gross	R1410	-	-	-	-	-	-	14,414	9,406	23,820
Reinsurers' share	R1420	-	-	-	-	-	-	1,103	-	1,103
Net	R1500	-	-	-	-	-	-	13,311	9,406	22,717
Premiums earned										
Gross	R1510	-	-	-	-	-	-	15,039	10,406	25,445
Reinsurers' share	R1520	-	-	-	-	-	-	413	-	413
Net	R1600	-	-	-	-	-		14,626	10,406	25,032
Claims incurred										
Gross	R1610	-	-	-	-	-	-	4,479	4,958	9,437
Reinsurers' share	R1620	-	-	-	-	-	-	46	-	46
Net	R1700	-	-	-	-	-		4,433	4,958	9,391
Changes in other technical provisions										
Gross	R1710	-	-	-	-	-	-	293	(1)	292
Reinsurers' share	R1720	-	-	-	-	-	-	-	-	-
Net	R1800	-	-	-	-	-	-	293	(1)	292
Expenses incurred	R1900	-	-	-	-	-	-	9,909	5,309	15,218
Other expenses	R2500	-	-	-	-	-	-	-	-	190
Total expenses	R2600	-	-	-	-	-		-	-	15,408

3/3

S.05.02.01 Premium, claims and expenses by country

		Home Country	Top 5 countri	es (by amount of g	gross premiums wi	ritten) - non-life o	bligations	Total Top 5 and home country
			PT	DE	IT	-	-	
K€		C0080	C0090	C0100	C0110	C0120	C0130	C0140
Premiums written								
Gross - Direct Business	R0110	-	-	-	-	-	-	-
En milliers d'euros	R0120	-	661	(12)	-	-	-	655
Gross - Non-proportional reinsurance accepted	R0130	-	-	-	-	-	-	-
Reinsurers' share	R0140	-	231	-	-	-	-	231
Net	R0200	-	430	(12)	-	-	-	424
Premiums earned								
Gross - Direct Business	R0210	-	-	-	-	-	-	-
Gross - Proportional reinsurance accepted	R0220	-	373	100	1	-	-	465
Gross - Non-proportional reinsurance accepted	R0230	-	-	-	-	-	-	-
Reinsurers' share	R0240	-	87	-	-	-	-	87
Net	R0300	-	286	100	1	-	-	378
Claims incurred								
Gross - Direct Business	R0310	-	-	-	-	-	-	-
Gross - Proportional reinsurance accepted	R0320	-	36	35	3	-	-	25
Gross - Non-proportional reinsurance accepted	R0330	-	-	-	-	-	-	-
Reinsurers' share	R0340	-	16	-	1	-	-	17
Net	R0400	-	20	35	2	-	-	8
Changes in other technical provisions								
Gross - Direct Business	R0410	-	-	-	-	-	-	-
Gross - Proportional reinsurance accepted	R0420	-	-	-	-	-	-	-
Gross - Non- proportional reinsurance accepted	R0430	-	_	-	-	-	-	-
Reinsurers' share	R0440	-	_	-	-	-	-	-
Net	R0500	-	-	-	-	-	-	
Expenses incurred	R0550	-	231	49	-	-	-	313
Other expenses	R1200			10				5
Total expenses	R1200							318

		Home Country	Тор 5 с	ountries (by amc	ount of gross pre	miums written) -	Life	Total Top 5 and
		Home Country	FR	IT	PT	DE	ES	home country
K€		C0220	C0230	C0240	C0250	C0260	C0270	C0140
Premiums written								
Gross	R1410	-	18,852	620	1,070	950	2,328	23,820
Reinsurers' share	R1420	-	-	-	-	-	1,103	1,103
Net	R1500	-	18,852	620	1,070	950	1,225	22,717
Premiums earned								
Gross	R1510	-	18,691	3,828	1,322	649	940	25,430
Reinsurers' share	R1520	-	-	3	-	-	410	413
Net	R1600	-	18,691	3,825	1,322	649	530	25,017
Claims incurred								
Gross	R1610	-	7,111	1,233	328	615	185	9,472
Reinsurers' share	R1620	-	-	(4)	-	-	50	46
Net	R1700	-	7,111	1,237	328	615	135	9,426
Changes in other technical provisions								
Gross	R1710		-	292	-	-	-	292
Reinsurers' share	R1720	-	-	-	-	-	-	-
Net	R1800	-	-	292	-	-	-	292
Expenses incurred	R1900	-	11,770	2,165	821	54	393	15,203
Other expenses	R2500	-	-	-	-	-	-	190
Total expenses	R2600	-	-	-	-	-	-	15,393

S.12.01.02 Life and health SLT technical provisions

			Index-link	ed and unit-lin	ked insurance		Other life insur		
		Insurance with profit participation		Contracts without options and guarantees	Contracts with options or guarantees		Contracts without options and guarantees	Contracts with options or guarantees	Annuities stemming from nor life insurance contracts and relating to insurance obligation other than health insurance obligations
K€		C0020	C0030	C0040	C0050	C0060	C0070	C0080	C0090
Technical provisions calculated as a whole	R0010	-	-			-			
Total Recoverables from reinsurance/SPV and Finite Re after the adjustment for expected losses due to counterparty default associated to TP as a whole	R0020	-	-			-			
Technical provisions calc	ulated as	a sum of BE and	IRM						
Best Estimate									
Gross Best Estimate	R0030	-		-	-		-	-	
Total Recoverables from reinsurance/SPV and Finite Re after the adjustment for expected losses due to counterparty default	R0080			-	-			-	
Best estimate minus recoverables from reinsurance/SPV and Finite Re - total	R0090	-		-	-		-	-	
Risk Margin	R0100	-	-			-			
Amount of the transitiona	I on Tech	nical Provisions							
Technical Provisions calculated as a whole	R0110	-	-			-	-	-	
Best estimate	R0120			_	-		-	_	
Risk margin	R0130		_			_			

S.12.01.02 Life and health SLT technical provisions

S.12.01.02	ife an	nd health s	SLT technic	al provis	sions				2/2
				Health	insurance (direct	business)			
		Accepted reinsurance	Total (Life other than health insurance, incl. Unit-Linked)		Contracts without options and guarantees	Contracts with options or guarantees	Annuities stemming from non-life insurance contracts and relating to health insurance obligations	Health reinsurance (reinsurance accepted)	Total (Health similar to life insurance)
K€		C0100	C0150	C0160	C0170	C0180	C0190	C0200	C0210
Technical provisions calculated as a whole	R0010	-	-	-				-	
Total Recoverables from reinsurance/SPV and Finite Re after the adjustment for expected losses due to counterparty default associated to TP as a whole	R0020	-	-	-				-	
Technical provisions ca	lculated	as a sum of BE a	and RM						
Best Estimate									
Gross Best Estimate	R0030	9,162	9,162			-	-	11,560	11,56
Total Recoverables from reinsurance/SPV and Finite Re after the adjustment for expected losses due to counterparty default	R0080	_				-	-	762	76
Best estimate minus recoverables from reinsurance/SPV and Finite Re - total	R0090	9,162	9,162			-	-	10,798	10.79
Risk Margin	R0100	268	268	_			-	2,700	2,70
Amount of the transition	nal on Te							2,.00	2,10
Technical Provisions calculated as a whole	R0110	-	-	-			-	-	
Best estimate	R0120	_	-				_	-	
Risk margin	R0130	_	-	_			-	-	
Technical provisions - total	R0200	9,430	9.430					14,260	14,26

				Dir	ect business and	l accepted prop	ortional reinsuran	се		
		Medical expense insurance	Income protection insurance	Workers' compensation insurance	Motor vehicle liability insurance	Other motor insurance	Marine, aviation and transport insurance	Fire and other damage to property insurance	General liability insurance	Credit and suretyship insurance
K€		C0020	C0030	C0040	C0050	C0060	C0070	C0080	C0090	C0100
Technical provisions calculated as a whole	R0010	-			-			-	-	-
Total Recoverables from reinsurance/SPV and Finite Re after the adjustment for expected losses due to counterparty default associated to TP as a whole	R0050	-			-			-	-	-
Technical provisions calculated as a sum of BE and RM										
Best estimate										
Premium provisions										
Gross	R0060	-			-			-	-	-
Total recoverable from reinsurance/SPV and Finite Re after the adjustment for expected losses due to counterparty default	R0140	-			-			-	-	-
Net Best Estimate of Premium Provisions	R0150	-			-			-	-	-
Claims provisions										
Gross	R0160	-			-			-	-	-
Total recoverable from reinsurance/SPV and Finite Re after the adjustment for expected losses due to counterparty default	R0240	-			-			-	-	-
Net Best Estimate of Claims Provisions	R0250	-		-	-		-	-	-	-
Total Best estimate - gross	R0260	-			-			-	-	-
Total Best estimate - net	R0270	-			-		-	-	-	-
Risk margin	R0280	-			-			-	-	-

				Di	rect business and	l accepted prop	ortional reinsuran	се		
		Medical expense insurance	Income protection insurance	Workers' compensation insurance	Motor vehicle liability insurance	Other motor insurance	Marine, aviation and transport insurance	Fire and other damage to property insurance	General liability insurance	Credit and suretyship insurance
K€		C0020	C0030	C0040	C0050	C0060	C0070	C0080	C0090	C0100
Amount of the transitional on Technical Provisions										
Technical Provisions calculated as a whole	R0290	-			-		. <u>-</u>	-	-	
Best estimate	R0300	-			-			-	-	-
Risk margin	R0310	-			-			-	-	-
Amount of the transitional on Technical Provisions										
Technical provisions - total	R0320	-			-	-		-	-	-
Recoverable from reinsurance contract/SPV and Finite Re after the adjustment for expected losses due to counterparty default - total	R0330	-			_			-	-	_
Technical provisions minus recoverables from reinsurance/SPV and Finite Re - total	R0340	-					. <u>-</u>	-	-	_

		Direct busines	s and accepted reinsurance	l proportional	A	ccepted non-prop	ortional reinsurance	9	
		Legal expenses insurance	Assistance	Miscellaneous financial loss	Non-proportional health reinsurance	Non-proportional casualty reinsurance	Non-proportional marine, aviation and transport reinsurance	Non- proportional property reinsurance	Total Non-Life obligation
En milliers d'euros		C0110	C0120	C0130	C0140	C0150	C0160	C0170	C0180
Technical provisions calculated as a whole	R0010	0	C	0 0	0	0	0	C	0
Total Recoverables from reinsurance/SPV and Finite Re after the adjustment for expected losses due to counterparty default associated to TP as a whole	R0050	-			-	-	-		
Technical provisions calculated as a sum of BE and RM Best estimate									
Premium provisions									
Gross	R0060	-		· 1,072	-	-	-		1,072
Total recoverable from reinsurance/SPV and Finite Re after the adjustment for expected losses due to counterparty default	R0140	-			-	-	-		
Net Best Estimate of Premium Provisions	R0150	-		. 1,072	-	-	-		1,072
Claims provisions				-,					-,
Gross	R0160	-	-	- 393	-	-	-	-	393
Total recoverable from reinsurance/SPV and Finite Re after the adjustment for expected losses due to counterparty default	R0240	_		- 165	-	-	-		165
Net Best Estimate of Claims Provisions	R0250	_		- 228	-	-	-		228
Total Best estimate - gross	R0260	-		- 1,465	-	-	-		1,465
Total Best estimate - net	R0270	-		· 1,300	-	-	-		1,300
Risk margin	R0280	-		· 270	-	-	-		270

		Direct busines	s and accepted reinsurance	d proportional	A	ccepted non-prop	ortional reinsuranc	e	
		Legal expenses insurance	Assistance	Miscellaneous financial loss	Non-proportional health reinsurance	Non-proportional casualty reinsurance	Non-proportional marine, aviation and transport reinsurance	Non- proportional property reinsurance	Total Non-Life obligation
K€		C0110	C0120	C0130	C0140	C0150	C0160	C0170	C0180
Amount of the transitional on Technical Provisions									
Technical Provisions calculated as a whole	R0290	-			-	-	-		-
Best estimate	R0300	-			-	-	-	-	-
Risk margin	R0310	-			-	-	-	-	-
Technical provisions - total									
Technical provisions - total	R0320	-		- 1,735	-	-	-	-	1,735
Recoverable from reinsurance contract/SPV and Finite Re after the adjustment for expected losses due to counterparty default - total	R0330	-		- 165	-	-	-	-	165
Technical provisions minus recoverables from reinsurance/SPV and Finite Re - total	R0340	-		- 1,570	-	-	-		1,570

S.19.01.21 Non-Life claims information

	ount)					Dev	elopment ye	ar						In Current	Sum of
	Year	0	1	2	3	4	5	6	7	8	9	10 & +		year	years (cumulative)
(€		C0010	C0020	C0030	C0040	C0050	C0060	C0070	C0080	C0090	C0100	C0110		C0170	C0180
Prior	R0100											-	R0100	-	
N-9	R0160	-	-	-	-	-	-	-	-	-	-		R0160	-	
N-8	R0170	-	-	-	-	-	-	-	-	-			R0170	-	
N-7	R0180	-	-	-	-	-	-	-	-				R0180	-	
N-6	R0190	-	-	-	-	-	-	-					R0190	-	
N-5	R0200	-	-	-	2	-	-						R0200	-	2
N-4	R0210	-	-	23	4	-							R0210	-	27
N-3	R0220	-	115	17	5								R0220	5	136
N-2	R0230	468	63	20									R0230	20	551
N-1	R0240	185	55										R0240	55	240
Ν	R0250	88											R0250	88	88
												Total	R0260	167	1,043

Gross undiscounted Best Estimate Claims Provisions

(absolute amount)

						Dev	elopment y	ear						Year end
	Year	0	1	2	3	4	5	6	7	8	9	10 & +		(discounted data)
K€		C0200	C0210	C0220	C0230	C0240	C0250	C0260	C0270	C0280	C0290	C0300		C0360
Prior	R0100												R0100	
N-9	R0160	-	-	-	-	-	-	-	-	-	-		R0160	
N-8	R0170	-	-	-	-	-	-	-	-	-			R0170	
N-7	R0180	-	-	-	-	-	-	-	-				R0180	
N-6	R0190	-	-	-	-	-	-	-					R0190	
N-5	R0200	-	-	-	1	-	-						R0200	
N-4	R0210	-	-	18	6	-							R0210	
N-3	R0220	-	88	29	11								R0220	
N-2	R0230	358	106	46									R0230	
N-1	R0240	313	129										R0240	
Ν	R0250	207											R0250	39
												Total	R0260	393

S.23.01.01 Own funds

K€		Total C0010	Tier 1 - unrestricted C0020	Tier 1 - restricted C0030	Tier 2 C0040	Tier 3 C0050
Re Basic own funds before deduction for participations in other financial sector as foreseen in article	a 68 of Del			60030	00040	00000
Ordinary share capital (gross of own shares)	R0010	13,223	13,223		-	
Share premium account related to ordinary share capital	R0030	-	-		-	
Initial funds, members' contributions or the equivalent basic own - fund item for mutual and mutual- type undertakings	R0040	-				
Subordinated mutual member accounts	R0050	-		-	-	
Surplus funds	R0070		-			
Preference shares	R0090	-		-	-	
Share premium account related to preference shares	R0110	-		-	-	
Reconciliation reserve	R0130	(154)	(154)			
Subordinated liabilities	R0140	-		-	-	
An amount equal to the value of net deferred tax assets	R0160	-				
Other own fund items approved by the supervisory authority as basic own funds not specified above	R0180	-	-	-	-	
Own funds from the financial statements that should not be represented by the reconciliation res	erve and d	o not meet the cri	teria to be classifi	ied as Solvency	II own funds	
Own funds from the financial statements that should not be represented by the reconciliation reserve and do not meet the criteria to be classified as Solvency II own funds	R0220					
Deductions						
Deductions for participations in financial and credit institutions	R0230	-	-	-	-	
otal basic own funds after deductions	R0290	13,069	13,069	-	-	
Ancillary own funds						
Unpaid and uncalled ordinary share capital callable on demand	R0300	-			-	
Unpaid and uncalled initial funds, members' contributions or the equivalent basic own fund item for mutual and mutual - type undertakings, callable on demand	R0310	-			-	
Unpaid and uncalled preference shares callable on demand	R0320	-			-	
A legally binding commitment to subscribe and pay for subordinated liabilities on demand	R0330	-			-	
Letters of credit and guarantees under Article 96(2) of the Directive 2009/138/EC	R0340	-			-	
Letters of credit and guarantees other than under Article 96(2) of the Directive 2009/138/EC	R0350	-			-	
Supplementary members calls under first subparagraph of Article 96(3) of the Directive 2009/138/EC	R0360	-			-	
Supplementary members calls - other than under first subparagraph of Article 96(3) of the Directive 2009/138/EC	R0370	-			-	
Other ancillary own funds	R0390	-			-	
otal ancillary own funds	R0400	-			-	

S.23.01.01 Own funds

		Total	Tier 1 - unrestricted	Tier 1 - restricted	Tier 2	Tier 3
K€		C0010	C0020	C0030	C0040	C0050
Available and eligible own funds						
Total available own funds to meet the SCR	R0500	13,069	13,069	-	-	
Total available own funds to meet the MCR	R0510	13,069	13,069	-	-	
Total eligible own funds to meet the SCR	R0540	13,069	13,069	-	-	
Total eligible own funds to meet the MCR	R0550	13,069	13,069	-	-	
SCR	R0580	11,959				
MCR	R0600	5,230				
Ratio of Eligible own funds to SCR	R0620	109.28%				
Ratio of Eligible own funds to MCR	R0640	249.87%				

K€	C0060	
Reconciliation reserve		
Excess of assets over liabilities	R0700	13,069
Own shares (held directly and indirectly)	R0710	-
Foreseeable dividends, distributions and charges	R0720	-
Other basic own fund items	R0730	13,223
Adjustment for restricted own fund items in respect of matching adjustment portfolios and ring fenced funds	R0740	-
Reconciliation reserve	R0760	(154)
Expected profits		
Expected profits included in future premiums (EPIFP) - Life business	R0770	3,601
Expected profits included in future premiums (EPIFP) - Non- life business	R0780	-
Total Expected profits included in future premiums (EPIFP)	R0790	3,601

S.25.01.21 Solvency Capital Requirement – for undertakings on Standard Formula

		Gross solvency capital requirement	Simplifications
€		C0110	C0120
Market risk	R0010	697	
Counterparty default risk	R0020	1,807	
Life underwriting risk	R0030	950	
Health underwriting risk	R0040	9,578	
Non-life underwriting risk	R0050	956	
Diversification	R0060	(3,137)	
Intangible asset risk	R0070	-	
Basic Solvency Capital Requirement	R0100	10,850	

Calculation of Solvency Capital Requirement		C0100
Operational risk	R0130	1,109
Loss-absorbing capacity of technical provisions	R0140	-
Loss-absorbing capacity of deferred taxes	R0150	-
Capital requirement for business operated in accordance with Art. 4 of Directive 2003/41/EC	R0160	-
Solvency capital requirement excluding capital add-on	R0200	11,959
Capital add-on already set	R0210	-
Solvency capital requirement	R0220	11,959
Other information on SCR		
Capital requirement for duration-based equity risk sub-module	R0400	-
Total amount of Notional Solvency Capital Requirement for remaining part	R0410	-
Total amount of Notional Solvency Capital Requirements for ring fenced funds	R0420	-
Total amount of Notional Solvency Capital Requirement for matching adjustment portfolios	R0430	-
Diversification effects due to RFF nSCR aggregation for article 304	R0440	-

S.28.01.01 Minimum capital requirement – Only life or only non-life insurance or reinsurance activity

Linear formula component for non-life insurance and reinsurance obligations

		C0010			
MCRNL Result	R0010	294			
				Net (of reinsurance/SPV) best estimate and TP calculated as a whole	Net (of reinsurance) written premiums in the last 12 months
K€				C0020	C0030
Medical expense insurance and propo	tional reinsurance		R0020	-	
Income protection insurance and prope	ortional reinsurance		R0030	-	
Workers' compensation insurance and	proportional reinsurance		R0040	-	
Motor vehicle liability insurance and pr	oportional reinsurance		R0050	-	
Other motor insurance and proportiona	l reinsurance		R0060	-	
Marine, aviation and transport insurance	e and proportional reinsuran	се	R0070	-	
Fire and other damage to property inst	rance and proportional reins	urance	R0080	-	
General liability insurance and proport	onal reinsurance		R0090	-	
Credit and suretyship insurance and p	oportional reinsurance		R0100	-	
Legal expenses insurance and proport	onal reinsurance		R0110	-	
Assistance and proportional reinsurance	ce		R0120	-	
Miscellaneous financial loss insurance	and proportional reinsurance	<u>,</u>	R0130	1,300	42
Non-proportional health reinsurance			R0140	-	
Non-proportional casualty reinsurance			R0150	-	
Non-proportional marine, aviation and	transport reinsurance		R0160	-	
Non-proportional property reinsurance			R0170	-	

S.28.01.01 Minimum capital requirement – Only life or only non-life insurance or reinsurance activity

		C0040			
MCRL Result	R0200	4937		-	
				Net (of reinsurance/SPV) best estimate and TP calculated as a whole	Net (of reinsurance/SPV) total capital at risk
K€				C0050	C0060
Obligations with profit participation - guaranteed ber	nefits		R0210	-	
Obligations with profit participation - future discretior	nary benefits		R0220	-	
Index-linked and unit-linked insurance obligations			R0230	-	
Other life (re)insurance and health (re)insurance obl	igations		R0240	19,960	
Total capital at risk for all life (re)insurance oblig	attena -		R0250		6,453,72

Overall MCR calculation

K€		C0070
Linear MCR	R0300	5,230
SCR	R0310	11,959
MCR cap	R0320	5,382
MCR floor	R0330	2,990
Combined MCR	R0340	5,230
Absolute floor of the MCR	R0350	3,600
Minimum Capital Requirement	R0400	5,230